

Study of the Boeing C17 Globemaster III structure and reproduction of a 1:50 scale model: DRAWS

10 de junio de 2019

Final Degree Project

Grau en Enginyeria de Vehicles Aerospacials

Student: Daniel Longarón Yanes

Director: Oriol Lordan Gonzalez



Contents

1 Draws



1 Draws

In this section, the draws sent to the provider We Can Cut are shown below. As it can be observed, the pieces have been put together in a way that most material is used. However, the teethed longerons mentioned in the report and other formers or ribs that were mistaken had to be cut again.




Figure 1: The DXF representing the 3mm thick plate (1)






Figure 2: The DXF representing the 3mm thick plate (2)

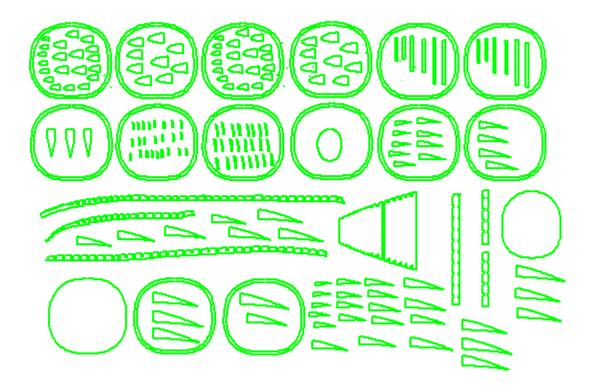


Figure 3: The DXF representing the 3mm thick plate (3)




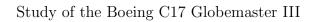


Figure 4: The DXF representing the 2mm thick plate





List of Figures

1	The DXF representing the 3mm thick plate (1)	3
2	The DXF representing the 3mm thick plate (2)	4
3	The DXF representing the 3mm thick plate (3)	4
4	The DXF representing the 2mm thick plate	5