Community Structure in Industrial SAT Instances

Carlos Ansótegui Carlos@diei.udl.cat

DIEI, UdL, Jaume II 69, 25003 Lleida, Spain

Maria Luisa Bonet BONET@CS.UPC.EDU

CS, UPC, J. Girona 1-3, 08034 Barcelona, Spain

Jesús Giráldez-Cru JGIRALDEZ@UGR.ES

DaSCI, DECSAI, Universidad de Granada, 18071 Granada, Spain

Jordi Levy Levy@iha.csic.es

IIIA, CSIC, Campus UAB, 08193 Bellaterra, Spain

Laurent Simon LSIMON@LABRI.FR

Univ. Bordeaux, CNRS, Bordeaux INP, LaBRI, UMR 5800, F-33400, Talence, France

Abstract

Modern SAT solvers have experienced a remarkable progress on solving industrial instances. It is believed that most of these successful techniques exploit the underlying structure of industrial instances. Recently, there have been some attempts to analyze the structure of industrial SAT instances in terms of complex networks, with the aim of explaining the success of SAT solving techniques, and possibly improving them.

In this paper, we study the *community structure*, or *modularity*, of industrial SAT instances. In a graph with clear community structure, or high modularity, we can find a partition of its nodes into communities such that most edges connect variables of the same community. Representing SAT instances as graphs, we show that most application benchmarks are characterized by a high modularity. On the contrary, random SAT instances are closer to the classical Erdös-Rényi random graph model, where no structure can be observed. We also analyze how this structure evolves by the effects of the execution of a CDCL SAT solver, and observe that new clauses learned by the solver during the search contribute to destroy the original structure of the formula. Motivated by this observation, we finally present an application that exploits the community structure to detect relevant learned clauses, and we show that detecting these clauses results in an improvement on the performance of the SAT solver. Empirically, we observe that this improves the performance of several SAT solvers on industrial SAT formulas, especially on satisfiable instances.

1. Introduction

The Boolean Satisfiability problem (SAT) is central in Computer Science. Even though the general SAT problem is NP-Complete, many very large industrial instances can be efficiently solved by modern SAT solvers. Hence, SAT is extensively used to encode and solve many problems from domains such as hardware and software verification, planning, cryptography, scheduling, among others. Therefore, finding good algorithms to solve SAT is of practical use in many areas of Computer Science.

Although nowadays large real-world instances can be efficiently solved, most relatively smaller random formulas cannot. It is well-known in the SAT community that classical

random k-CNF formulas and industrial instances have a distinct nature. The intuition is that the difference in performance of SAT solvers between random and industrial instances comes from the existence of some kind of structure in industrial instances that can be exploited (Hogg, 1996; Gomes & Selman, 1997; Gent, Hoos, Prosser, & Walsh, 1999; Williams, Gomes, & Selman, 2003; Järvisalo & Niemelä, 2008; Audemard & Simon, 2009). As a result, SAT solvers tend to specialize in one or the other kind of formulas. In fact, in the SAT competitions these formulas are evaluated in different tracks. In the case of (almost) all application benchmarks, Conflict-Driven Clause Learning (CDCL) SAT solvers show the best performance, even when these instances come from very different domains, as hardware verification, planning or cryptography. The main component of these solvers is the learning of new clauses during the search (Katebi, Sakallah, & Marques-Silva, 2011; Sakallah & Marques-Silva, 2011). The motivation of this work is to study the body of industrial instances to detect general properties that are shared by the majority of instances, even when they come from different domains. This knowledge can help understand the success of CDCL SAT solvers on these benchmarks, and possibly improve them.

The inspiration of our analysis comes from the works on *complex networks* where the general structure of real-world graphs is studied. To this effect, we use two ways to represent the SAT instances as graphs. One model represents them as bipartite graphs, where variables and clauses are nodes, and edges represent the presence of a variable in a clause. In the second model, variables are nodes, and edges between nodes (variables) indicate that there exists a clause in which the two variables appear.

The classical $Erd\ddot{o}s$ - $R\acute{e}nyi$ random graph model (Erd $\acute{o}s$ & Rényi, 1959) was one of the best studied during the last century, and set the basis of graph theory. In this model, the degree of nodes follows a binomial distribution. Random k-CNF formulas, represented as graphs, follow this model. For instance, for k=3, in the phase transition point, most of the variables have a number of occurrences very close to 12.78, with a small variability in big graphs. In the context of real-world networks, other models have been defined.

A first model is the *small-world* topology, proposed by Watts and Strogatz (1998), as a new model to describe the structure of some social networks. These networks are characterized by short path lengths and high clustering factors.

Another is the scale-free model, introduced by Albert, Jeong, and Barabási (1999) to describe the structure of the World Wide Web. They show that the WWW, viewed as a graph, has a structure that cannot be described by the classical random graph model. This means that this graph is very different from what one would expect if edges existed independently and at random. The name of this model comes from the fact that, in this new model, the degree of nodes follows a power-law distribution $P(k) \sim k^{-\alpha}$, and this distribution is scale-free.

The topology of graphs has a major impact on the cost of solving search problems on these graphs. Gent et al. (1999) analyze the impact of a small-world topology on the cost of coloring graphs, and Walsh (2001) does the same in the case of scale-free graphs. Walsh (1999) analyzes the small world topology of many graphs associated with search problems in AI. He also shows that the cost of solving these search problems can have a heavy-tailed

^{1.} The number 12.78 comes from multiplying the size of the clauses k=3 by the clause/variable ratio m/n=4.26 at the phase transition point.

distribution. Therefore, we can expect that SAT solving, viewed as a search process on a graph (the formula), will be affected by the topology of this graph.

In this paper, we focus on the analysis of the community structure. This is a very characteristic feature in real-world networks (Fortunato, 2010), that has received the attention of many researchers in the last years. In order to analyze the community structure of SAT instances, we use the notion of modularity introduced by Newman (2004). Having high modularity (in a graph) means that nodes can be grouped into sets or communities, such that there are many edges between nodes of the same community, but there are few edges connecting nodes from different communities. Notice that the notion of community is more general than the notion of connected component. In particular, it allows the existence of (a few) connections between communities. Biere and Sinz (2006) show that many SAT instances can be decomposed into connected components, and how to handle them within a SAT solver. They discuss how this structure into connected components can be used to improve the performance of SAT solvers. Since our notion of community is more general, it might be more practical to analyze and improve the performance of SAT solvers.

The first contribution of this work is an exhaustive analysis of the community structure of SAT instances. We show that industrial SAT instances are characterized by a very clear community structure, i.e., high modularity. On the contrary, random formulas do not have community structure, thus the modularity is very low (as expected). Interestingly, this feature of SAT instances can be computed with efficient algorithms. As we will see in the next section, this result has been already used as the core of other applications, as some modularity-based SAT and MaxSAT solvers (Martins, Manquinho, & Lynce, 2013; Sonobe, Kondoh, & Inaba, 2014; Neves, Martins, Janota, Lynce, & Manquinho, 2015) or some modularity-based pseudo-industrial random generators (Giráldez-Cru & Levy, 2015, 2016, 2017). These solvers have achieved some improvements by exploiting the community structure of the formula. The development of random generators capturing the properties of real-world SAT formulas is considered as a very challenging problem (Selman, Kautz, & McAllester, 1997; Selman, 2000; Kautz & Selman, 2003, 2007). Using the previous random generators, which use the community structure, it has been observed that CDCL SAT solvers may exploit this community structure.

The second contribution is the analysis of the evolution of the community structure during SAT solver search. In particular, we focus on the effects of learning new clauses on this structure. We show that learned clauses usually contain variables of distinct communities. Therefore, the SAT solver tends to destroy the original partition of the formula. We remark that this result is very interesting since it allows us to better understand the behavior of the solver using a simple, compact feature: the community structure. We consider that a better understanding of the success of CDCL techniques is a required step to improve them.

Our last contribution is an application based on the previous observation. We present it as a preprocessing technique, which exploits the community structure to detect relevant learned clauses. Detecting these clauses results in an improvement on the performance of the SAT solver. In particular, the preprocessor first computes the community structure of the instance, i.e., it assigns each variable and each clause to a certain community. Then, it creates all subformulas composed by the clauses of two connected communities, and solves them, storing all learned clauses generated in this process. Notice that all these learned clauses only contain variables of (at most) two distinct communities. Notice also that,

since all subformulas are extremely easy, this step is computed very quickly. Finally, it modifies the original formula by adding all these learned clauses, and the resulting formula is given as input to any actual SAT solver. We empirically evaluate this technique by running several SAT solvers with and without the preprocessor, and observe that in many cases their performance is improved when the preprocessing step is performed, especially on satisfiable instances. Moreover, this contribution is also interesting because it shows the relation between the community structure and the relevance of learned clauses, and a way of exploiting it in practice.

Preliminary results of this paper have been presented in several conference publications (Ansótegui, Giráldez-Cru, & Levy, 2012; Ansótegui, Giráldez-Cru, Levy, & Simon, 2015). Here, we extend our analysis including results on the community structure of a larger set of benchmarks: all industrial SAT instances that were used in the SAT Competitions from 2010 to 2017; and also an experimental evaluation of the modularity-based preprocessor on this larger set of formulas, including also new SAT solvers. The preliminary results of those conference publications are very similar to the new results observed in this more extensive analysis, reinforcing our conclusions.

The rest of the paper proceeds as follows. Related work and some preliminary concepts are introduced in Sections 2 and 3, respectively. In Section 4, we introduce the analysis of the community structure in graphs, and our analysis of the community structure in SAT instances is presented in Section 5. In Section 6, we show how this structure is affected by CDCL techniques. Our preprocessing technique exploiting the community structure of the formula is presented in Section 7, where we include an extensive experimental evaluation of this preprocessor on several CDCL SAT solvers. Finally, conclusions are in Section 8.

2. Related Work

The previous work on the community structure of SAT formulas (Ansótegui et al., 2012) has strongly influenced other works. The community structure is correlated to the runtime of CDCL SAT solvers (Newsham et al., 2014, 2015). Also, it has been used to improve the performance of several solvers. Martins et al. (2013) partition MaxSAT instances using the community structure in order to identify smaller unsatisfiable subformulas. This method is refined by Neves et al. (2015). Sonobe et al. (2014) use the partition obtained with the community structure to improve the performance of a parallel SAT solver. The relation between community structure and BMC problems encoded into SAT instances has been studied (Baud-Berthier, Giráldez-Cru, & Simon, 2017).

An important issue to develop new SAT solving techniques specialized in industrial problems is the limited number of these benchmarks and the high cost of solving them. For these reasons, the generation of random instances with properties more similar to industrial formulas is a very interesting challenge. This problem was already stated by Selman et al. (1997) as one of the ten most interesting challenges in propositional search. The same problem is highlighted by Kautz and Selman (2003) and Dechter (2003). Some approaches on pseudo-industrial random generation focus on general properties shared by the majority of real-world problems. This is the case of the (clear) community structure. There exist some generators that indirectly use the notion of modularity (Slater, 2002; Burg, Kaufmann, & Kottler, 2012; Newsham et al., 2014; Malitsky, Merschformann, O'Sullivan, & Tierney,

2016). Recently, the Community Attachment model (Giráldez-Cru & Levy, 2015, 2016) has been proposed to generate random pseudo-industrial instances with high modularity. Ansótegui, Bonet, and Levy (2009b, 2019) have proposed a model for generating scale-free random SAT instances. Giráldez-Cru and Levy (2017) extended it to the Popularity-Similarity model for SAT instances, a model where the notion of modularity (similarity) can be combined with the high variability of variable occurrences (popularity).

The underlying structure of SAT instances and its relations to the performance of SAT solvers have been also addressed in other related works. Most industrial SAT instances have a scale-free structure (Ansótegui, Bonet, & Levy, 2009a). In particular, it is shown that the number of variable occurrences k follows a power-law distribution $P(k) \sim k^{-\alpha}$. Katsirelos and Simon (2012) study the centrality of branching variables selected by a CDCL solver. Simon (2014) uses observations from the SAT solver performance on industrial problems to better understand its behavior. Also, most industrial SAT instances have fractal dimension (Ansótegui, Bonet, Giráldez-Cru, & Levy, 2014). This means that the shape of the graph is preserved after rescaling, i.e., replacing groups of nodes by a single node.

3. Preliminaries

Given a set of Boolean variables $X = \{x_1, \ldots, x_n\}$, a literal is an expression of the form x_i or $\neg x_i$. A clause c of size s is a disjunction of s literals, $l_1 \lor \ldots \lor l_s$. We note s = |c|, and say that $x \in c$, if c contains the literal x or $\neg x$. A CNF formula or SAT instance of length t is a conjunction of t clauses, $c_1 \land \ldots \land c_t$. A k-CNF formula is a conjunction of k-sized clauses.

An (undirected) weighted graph is a pair (V, w) where V is a set of vertexes and w: $V \times V \to \mathbb{R}^+$ satisfies w(x,y) = w(y,x). This definition generalizes the classical notion of graph (V, E), where $E \subseteq V \times V$, by taking w(x,y) = 1 if $(x,y) \in E$ and w(x,y) = 0 otherwise. The degree of a vertex x is defined as $\deg(x) = \sum_{y \in V} w(x,y)$. A bipartite graph is a tuple (V_1, V_2, w) where V_1 and V_2 are two disjoint sets of vertexes, and $w: V_1 \times V_2 \to \mathbb{R}^+$.

Given a SAT instance, we construct two graphs, following two models. In the Variable Incidence Graph model (VIG, for short), vertexes represent variables, and edges represent the existence of a clause relating two variables. A clause $l_1 \vee ... \vee l_n$ results into $\binom{n}{2}$ edges, one for every pair of variables in the clause. Notice also that there can be more than one clause relating two given variables. To preserve this information we put a higher weight on edges connecting variables related by more clauses. Moreover, to give the same relevance to all clauses, we ponder the contribution of a clause to an edge by $1/\binom{n}{2}$. This way, the sum of the weights of the edges generated by a clause is always one.

Definition 1 (Variable Incidence Graph (VIG)) Given a SAT instance Γ over the set of variables X, its variable incidence graph is a graph (X, w) with set of vertexes the set of Boolean variables, and weight function:

$$w(x,y) = \sum_{\substack{c \in \Gamma \\ x,y \in c}} \frac{1}{\binom{|c|}{2}}$$

In the Clause-Variable Incidence Graph model (CVIG, for short), vertexes represent either variables or clauses, and edges represent the occurrence of a variable in a clause. Like in the VIG model, we try to give the same relevance to all clauses, thus every edge connecting a variable x with a clause c containing it has weight 1/|c|. This way, the sum of the weights of the edges generated by a clause is also one in this model.

Definition 2 (Clause-Variable Incidence Graph (CVIG)) Given a SAT instance Γ over the set of variables X, its clause-variable incidence graph is a bipartite graph $(X, \{c \mid c \in \Gamma\}, w)$, with vertexes the set of variables and the set of clauses, and weight function:

$$w(x,c) = \begin{cases} 1/|c| & \text{if } x \in c \\ 0 & \text{otherwise} \end{cases}$$

From now on we will indistinctly use the words formula or graph to discuss SAT formulas.

4. The Community Structure of Graphs

The notion of modularity was introduced by Newman and Girvan (2004). This property is defined for a graph and a specific partition of its vertexes into communities, and measures the density of internal edges, i.e., edges between nodes of the same community. Thus, in a graph with high modularity, there exists a partition of its nodes such that most of the edges connect nodes of the same community. The modularity of a graph is then the maximal modularity for all possible partitions of its vertexes. Obviously, measured this way, the maximal modularity would be obtained putting all vertexes in the same community. To avoid this problem, Newman and Girvan (2004) define modularity as the fraction of edges connecting vertexes of the same community minus the expected fraction of edges in a random graph with the same number of vertexes and the same node degrees.

Definition 3 (Modularity of a Graph) Given a weighted graph G = (V, w) and a partition $P = \{P_1, \ldots, P_n\}$ of its vertexes V, we define their modularity as

$$Q(G,P) = \sum_{P_i \in P} \frac{\sum_{x,y \in P_i} w(x,y)}{\sum_{x,y \in V} w(x,y)} - \left(\frac{\sum_{x \in P_i} deg(x)}{\sum_{x \in V} deg(x)}\right)^2$$

The (optimal) modularity of a graph is the maximum modularity, for any possible partition of its vertexes: $Q(G) = \max\{Q(G, P) \mid P\}$

Since both terms in the definition of modularity are in the range [0,1], and, for the partition given by a single community, both have value 1, the optimal modularity of graph will be in the range [0,1]. In practice, Q values for networks showing a strong community structure range from 0.3 to 0.7, higher values are rare (Newman & Girvan, 2004).

There has not been an agreement on the definition of modularity for bipartite graphs. Here we will use the notion proposed by Barber (2007) that extends Newman and Girvan's definition by restricting the random graphs used in the second term of such definition to be bipartite. In this new definition, communities may contain vertexes of both sets V_1 and V_2 .

Definition 4 (Modularity of a Bipartite Graph) Given a graph $G = (V_1, V_2, w)$ and a partition $P = \{P_1, \dots, P_n\}$ of its vertexes $V_1 \cup V_2$, we define their modularity as

$$Q(G,P) = \sum_{P_i \in P} \frac{\sum_{\substack{x \in P_i \cap V_1 \\ y \in P_i \cap V_2}} w(x,y)}{\sum_{\substack{x \in V_1 \\ y \in V_2}} w(x,y)} \quad - \quad \frac{\sum_{x \in P_i \cap V_1} deg(x)}{\sum_{x \in V_1} deg(x)} \cdot \frac{\sum_{y \in P_i \cap V_2} deg(y)}{\sum_{y \in V_2} deg(y)}$$

There exist a wide variety of algorithms for computing the modularity of a graph. Moreover, there exist alternative notions and definitions of modularity for analyzing the community structure of a network. Fortunato (2010) presents a survey in the field. The decision version of modularity maximization is NP-complete (Brandes et al., 2008). Therefore, all efficient modularity-optimization algorithms proposed in the literature, instead of computing the exact value of the modularity, return an approximation of Q, in fact a lower bound of Q. They include greedy methods, methods based on simulated annealing, on spectral analysis of graphs, etc. Most of them have a complexity that make them inadequate to study the structure of very large graphs, like industrial SAT instances. There are algorithms especially designed to deal with large-scale networks, like the greedy algorithms for modularity optimization (Newman, 2004; Clauset, Newman, & Moore, 2004), the label propagation-based algorithm (Raghavan, Albert, & Kumara, 2007) and the method based on graph folding (Blondel, Guillaume, Lambiotte, & Lefebvre, 2008).

The first algorithm for modularity maximization was described by Newman (2004). This algorithm starts by assigning every vertex to a distinct community. Then, it proceeds by joining the pair of communities that results in a bigger increase of the modularity value. The algorithm finishes when no community joining results in an increase of the modularity. In other words, it is a greedy gradient-guided optimization algorithm. The algorithm may also return a dendrogram of the successive partitions found. Obviously, the obtained partition may be a local maximum. Clauset et al. (2004) optimize the data structures used in this basic algorithm, using among others, data structures for sparse matrices. The complexity of this refined algorithm is $\mathcal{O}(m d \log n)$, where d is the depth of the dendrogram (i.e. the number of joining steps), m the number of edges and n the number of vertexes. They argue that d may be approximated by $\log n$, assuming that the dendrogram is a balanced tree, and the sizes of the communities are similar. However, this is not true for the graphs we have analyzed, where the sizes of the communities are not homogeneous. This algorithm has not been able to finish, for any of our SAT instances, with a runtime limit of one hour.

An alternative algorithm is the *Label Propagation Algorithm (LPA)* proposed by Raghavan et al. (2007). Initially, all vertexes are assigned to a distinct label, e.g., its identifier. Then, the algorithm proceeds by re-assigning to every vertex the most frequent label among its neighbors. The procedure ends when every vertex is assigned a label that is maximal among its neighbors. In case of a tie between the most frequent labels, the winning label is chosen randomly. The algorithm returns the partition defined by the vertexes sharing the same label. The label propagation algorithm has a near linear complexity. However, it has been shown experimentally that the partitions it computes have a worse modularity than the partitions computed by the Newman's greedy algorithm.

Algorithm 1: Louvain Method (LM) (Blondel et al., 2008)

```
Input: Graph G = (X, w)
   Output: Label L_1
 1 foreach i \in X do
 2 | L_1[i] := i
 L_2 := Labelling(G);
 4 while Modularity(G, L_1) < Modularity(G, L_2) do
       L_1 := L_2; // labelling of original nodes in the folded graph
       G := Folding(G, L_2);
      L_2 := Labelling(G);
 8 function Labelling(Graph\ G = (X, w)) : Label\ L
       foreach i \in X do
          L[i] := i
10
       repeat
11
           changes := false;
12
           foreach i \in X do
13
               bestinc := 0:
14
               foreach c \in \{c \mid \exists j.w(i,j) \neq 0 \land L[j] = c\} do
15
                  inc := \sum_{L(j)=c} w(i,j) - deg(i) \cdot \sum_{L[j]=c} deg(j) / \sum_{j \in X} deg(j);
16
                   if inc > bestinc then
17
                     L[i] := c; bestinc := inc; changes := true;
18
       until \neg changes;
19
       return L
20
21 function Folding(Graph G_1 = (X, w), Label L) : Graph G'
       X' = \{c \subseteq X \mid \forall i, j \in c : L[i] = L[j] \land c \text{ is maximal}\};
22
       w'(c_1, c_2) = \sum_{i \in c_1, j \in c_2} w(i, j);
       return G' = (X', w');
24
```

Algorithm 2: Folding function for bipartite graphs

```
1 function Folding(Graph \ G_1 = (X_1, X_2, w), Label \ L) : Graph \ G'
2 | X_1' = \{c \subseteq X_1 \mid \forall i, j \in c \ . \ L[i] = L[j] \land c \text{ is maximal}\};
3 | X_2' = \{c \subseteq X_2 \mid \forall i, j \in c \ . \ L[i] = L[j] \land c \text{ is maximal}\};
4 | w'(c_1, c_2) = \sum_{i \in c_1, j \in c_2} w(i, j);
5 | return G' = (X_1', X_2', w');
```

The Louvain Method $(LM)^2$ proposed by Blondel et al. (2008) (see Alg. 1) improves the Label Propagation Algorithm in two directions. The idea of moving one node from one community to another following a greedy strategy is the same, but instead of selecting

^{2.} In some works, this method is also known as Graph Folding Algorithm (GFA).

the community where the node has more neighbors, it selects the community where the movement would most increase the modularity. Second, once no movement of nodes from community to community can increase the modularity (we have reached a local modularity maximum), we allow to merge communities, in order to repeat this process multiple times. In more details, the algorithm proceed as follows. Initially, we have a labelling (baseline) with every node assigned to a distinct community (lines 1-2). Then, two steps are repeated. First, the labelling procedure is executed (line 3, 8-20). In this process, we start again with the initial labelling (lines 9-10). It then randomly iterates among all the nodes of the graph (lines 11-13), checking whether moving a node to the community of any of its neighbors (line 15) produces a modularity higher than the current one (line 16), and updating the labelling accordingly (lines 17-18). These iterations among all the nodes of the graph are repeated until no node changes its labelling. The new labelling replaces the initial one when the modularity is increased (lines 4-5). Second, the existing graph is folded (lines 6, 21-24). In this process, we construct a new graph where we have one node for each community of the original graph (line 22), and we include an edge between nodes c_1 and c_2 if in the original graph there exists an edge between a node in the community c_1 and a node in the community c_2 . In the case of weighted graphs, the weight of the edge $w'(c_1, c_2)$ in the new graph is $\sum_{i \in c_1, j \in c_2} w(i, j)$, where w(i, j) is the weight in the original graph (line 23). Notice that in Alg. 1, line 22, the set X' is the partition in X induced by the set of labels. Finally, we repeat these two steps until the value of the modularity is not improved any more.

Notice, however, that LM is not able to compute the community structure of bipartite graphs according to Definition 4. This is because after the first folding, LM would collapse all nodes of the same community into a single node in the folding step, destroying the bipartite structure of the graph. Therefore, in order to compute the community structure of the CVIG model, we have adapted this algorithm to bipartite graphs, re-implementing the folding step to preserve the bipartite structure of the graph. In particular, we replace the folding function by the function described in Algorithm 2. This function differs from the folding function in Alg. 1 in the nodes that are collapsed into a new node. In particular, in order to preserve the bipartite structure of the graph we distinguish two sets X'_1 and X'_2 (lines 2-3), one for each partition of the bipartite graph. Again, these sets X'_1 and X'_2 are respectively the partitions in X_1 and X_2 induced by the set of labels.

In our experiment, we use this method since it gives better bounds in both models VIG and CVIG than other algorithms, like LPA (Ansótegui et al., 2012).

5. The Community Structure of Industrial SAT Instances

In this section, we present the analysis of the community structure of SAT instances. To this purpose, we represent SAT instances as graphs using the VIG and CVIG model, and we analyze the community structure of these graphs using the Louvain Method.³

First, we analyze the community structure of random SAT instances. We recall that random formulas (or random graphs) are not expected to exhibit any structure at all. However, we can use these results as a baseline to *measure* how clear is the community structure in industrial SAT instances. Since the baseline must be as good as possible, we

^{3.} The software we use in the experimentation is publicly available in https://www.ugr.es/~jgiraldez/.

n	m/n	Q	P	larg	iter
10^{4}	1.00	0.486	545	3.8	54
10^{4}	1.50	0.353	146	5.1	52
10^{4}	2.00	0.280	53	6.8	51
10^{4}	3.00	0.217	14	15.5	64
10^{4}	4.00	0.178	11	14.8	54
10^{4}	4.25	0.170	11	14.6	53
10^{4}	4.50	0.163	11	14.7	53
10^{4}	5.00	0.152	11	14.3	51
10^{4}	6.00	0.133	12	13.9	53
10^{4}	7.00	0.120	10	15.0	56
10^{4}	8.00	0.138	6	25.0	50
10^{4}	9.00	0.130	6	24.3	49
10^{4}	10.00	0.123	6	24.4	47

Table 1: Modularity of random 3-CNF formulas varying the clause/variable ratio m/n, for $n = 10^4$ variables. Results are computed for the LM algorithm on the VIG model.

n	m/n	Q	P	larg	iter
10^{2}	4.25	0.170	6.3	23.6	10
10^{3}	4.25	0.181	10.4	17.4	38
10^{4}	4.25	0.166	11.2	15.0	54
10^{5}	4.25	0.148	19.1	11.8	102
10^{6}	4.25	0.145	29.6	13.0	171

Table 2: Modularity of random 3-CNF formulas at the peak transition region (clause/variable ratio m/n=4.25), varying the number of variables n. Results computed for the LM algorithm on the VIG model.

only report the results of our analysis on the VIG model because, as we will show later, the performance of the LM algorithm is worse in bipartite graphs (i.e., in the CVIG model).

In this analysis, we report the modularity Q of the partition returned by the Louvain Method, as well as the number of communities |P| and the percentage larg of nodes belonging to the largest community. We also report the number of iterations iter spent by the LM algorithm, being each iteration an execution of the main loop of the function Labelling. Notice that each iteration visits all nodes of the graph. Therefore, this number gives an intuition about the runtime of the LM on SAT instances.

In the first experiment on random formulas, we study the modularity of random 3-CNF SAT instances with different clause to variable ratio m/n, for a fixed number of variables $n = 10^4$. For every value of m/n, we generate 100 instances, and we report the average results (as expected, there is no significant dispersion on these results). Table 1 shows the

results. As we can see, the modularity of random instances is only significant for very low clause/variable ratios, i.e., on the leftist satisfiable easy side. This is due to the presence of a large quantity of very small unconnected components, which make a clear division into communities of the nodes (variables) of the graph (formula). Even though, for these low values of m/n, the modularity is not as high as for industrial instances, as we will see later, confirming their distinct nature. Notice that as the clause/variable ratio m/n increases, the variables get more connected but without following any particular structure, and the number of communities highly decreases. This explains the low value of the modularity for this family of benchmarks. Also, we do not observe any abrupt change in the phase transition point.

As a second experiment with random 3-SAT instances, we want to investigate the modularity of these formulas at the peak transition region m/n = 4.25, for an increasing number of variables n. Table 2 shows the results. As we can see, the modularity is very low and it tends to slightly decrease as the number of variables increases, and seems to tend to a particular value (0.15 for the phase transition point).

We observe that in almost all the cases, the modularity Q of random 3-SAT formulas is lower than 0.2. From now on, we will mark in bold the values of Q greater than the double of this value, i.e., when Q>0.4. We recall that the optimal value of the modularity of any graph is always in the interval [0,1]. Moreover, real-world networks exhibiting a clear community structure usually have a modularity in the interval [0.3,0.7] (Newman & Girvan, 2004). Therefore, we consider our choice of 0.4 is a reasonable bound, although any other reasonable value could have been selected instead.

Now, we present our analysis of the community structure of industrial SAT instances. We divide it in two parts. First, we present detailed results using the set of industrial formulas of the SAT Competition 2013⁴. This study allows us to analyze specific questions in more details. Second, we report aggregated results using all industrial SAT instances that were used in any SAT Competition between 2010 and 2017. This way, we verify that our previous results on the industrial instances of the SAT Competition 2013 are not a consequence of the selected benchmarks, but a general feature of industrial SAT formulas.

In Table 3, we report results of the community structure of industrial SAT instances of the SAT Competition 2013, grouped by families. For each family of industrial instances, we present the results of the modularity Q_{orig} of the original formulas, and the modularity Q_{prep} of these formulas after preprocessing with Satelite (Eén & Biere, 2005) with default options. The results about the number of communities (|P|), the percentage of vertexes belonging to the largest community (larg), and number of iterations of the algorithm (iter) correspond to the results with the preprocessed instances. Finally, we also study the connected components, as suggested by Biere and Sinz (2006). We performed these experiments with a limit of 64GB RAM, obtaining results for all instances except the 3 formulas of the family software-bmc, which are extremely huge. We omit this family in the table.

The reason to group the results by families is that we observed that all instances of the same family have a similar community structure (modularity, number of communities, etc..). For instance, the maximal dispersion of the modularity Q is found in the family

^{4.} http://satcompetition.org/2013/

		VIG			CVIG					CC		
Family #inst.	Q_{orig}	Q_{prep}	P	larg	iter	Q_{orig}	Q_{prep}	P	larg	iter	P	larg
2d-strip-pack 5	0.942	0.942	40.2	4.83	6.4	0.932	0.928	9835.0	3.36	8.6	1.0	100.0
bio 5	0.607	0.549	42.4	7.94	15.2	0.370	0.361	5994.8	0.20	7.6	1.4	99.9
crypto-aes 11	0.804	0.752	23.3	12.71	23.9	0.610	0.563	7379.3	4.05	18.5	1.0	100.0
crypto-des 9	0.952	0.929	82.4	2.94	19.8	0.498	0.473	$> 10^4$	0.03	12.2	1.0	100.0
crypto-gos 30	0.639	0.641	39.6	16.32	15.7	0.633	0.623	506.2	10.45	12.1	1.0	100.0
crypto-md5 11	0.784	0.780	33.1	6.06	40.5	0.510	0.544	$> 10^4$	0.03	16.6	1.0	100.0
crypto-sha 30	0.558	0.641	13.7	11.61	25.7	0.562	0.584	1001.5	0.20	10.7	1.0	100.0
crypto-vmpc 8	0.239	0.239	9.5	16.03	9.6	0.398	0.398	1047.3	0.25	6.8	1.0	100.0
diagnosis 26	0.932	0.927	56.8	4.45	42.3	0.483	0.444	$> 10^5$	0.01	18.5	1.0	100.0
hw-bmc-ibm 4	0.971	0.956	76.0	2.52	37.5	0.499	0.468	$> 10^5$	0.03	33.5	1.0	100.0
hw-bmc 3	0.922	0.886	20.7	7.65	29.3	0.496	0.432	$> 10^4$	0.07	18.0	1.0	100.0
hw-cec 30	0.857	0.785	29.2	14.94	106.3	0.478	0.461	$> 10^4$	1.06	85.9	1.1	99.9
hw-velev 21	0.679	0.678	16.4	36.31	25.7	0.486	0.488	$> 10^5$	2.92	31.8	1.0	100.0
planning 25	0.865	0.850	22.6	9.85	24.2	0.497	0.496	$> 10^5$	0.01	41.6	1.0	100.0
schedule-pesp 30	0.780	0.781	14.7	17.03	58.6	0.359	0.359	$> 10^4$	0.04	17.8	2.4	95.3
schedule 30	0.894	0.892	45.7	6.12	178.7	0.474	0.456	$> 10^5$	0.01	66.8	1.0	100.0
sw-bitverif 12	0.878	0.801	21.0	9.85	45.3	0.506	0.568	$> 10^4$	2.49	57.4	1.0	100.0
termination 5	0.775	0.695	38.4	13.95	30.2	0.525	0.525	$> 10^4$	1.03	36.0	1.0	100.0

Table 3: Modularity before and after preprocessing, Q_{orig} and Q_{prep} respectively, for both VIG and CVIG of the industrial families of the SAT Competition 2013. We also include the analysis of the connected components (CC). |P| stands for number of communities (or connected components), larg for fraction of vertexes in the largest community (component), and iter for number of iterations of the algorithm LM.

hardawre-velev for the VIG model, with a standard deviation SD[Q] = 0.0081, which is a extremely low value.

We have to remark that the LM algorithm returns a lower bound on the modularity. Having this in mind, we can conclude that, except for the crypto-vmpc family, all families show a very clear community structure with values of Q around 0.8. In other kind of networks, values greater than 0.7 are rare, therefore the values obtained for industrial SAT instances can be considered as exceptionally high.

If we compare the modularity for the VIG model with the same values for the CVIG model, we can conclude that, in general, these values are higher for the VIG model. This is an effect of the LM algorithm when it is applied to bipartite graphs. In particular, in bipartite graphs, the folding procedure does not collapse every node of a community into a new node, but into two, with an edge of high weight between these two nodes. The existence of this edge makes that after the first folding, almost no node changes its labelling (in the next Labelling procedure). As a consequence, LM stops. Since the algorithm stops earlier for the CVIG model, the number of iterations iter is smaller and the number of communities |P| is bigger.

We also compare the values of the modularity before and after preprocessing the instances, Q_{orig} and Q_{prep} respectively. We see that in most cases, Q_{prep} is slightly smaller than Q_{orig} , and in some *crypto* families, it is even bigger. However, both values are very close. Therefore, we can conclude that the default preprocessing techniques applied by Satelite almost do not affect the community structure of the formula.

If all communities have a similar size, then $larg \approx 1/|P|$. In many cases in Table 3, we have $|P| \gg 1/larg$. This means that the community structure has a big variability in the sizes of the communities obtained.

With respect to the number of iterations, with the LM algorithm, in every iteration we have to visit all neighbors of every node. Therefore, the cost of an iteration is linear in the number of edges of the graph. Moreover, after folding the graph, we can do further iterations, and even several graph foldings.

Finally, we have also studied the *connected components* of these instances after preprocessing. As we can see in Table 3, almost all instances have a single connected component, i.e., almost all variables are included in the same connected component. Hence the rest of connected components contain just an insignificant subset of the variables. Therefore, the modularity gives us much more information about the structure of the formula than connected components. Notice that a connected component can be structured into several communities. We also found a large number of very small connected components in some industrial formulas before preprocessing (these results are not shown in Table 3). However, these components are easily removed by the preprocessor.

We have observed that most of the industrial SAT instances in the set of benchmarks previously analyzed is characterized by a clear community structure. We recall, again, that the LM returns a lower-bound on the modularity. Even if it is not the optimal value, when it is high enough we can use it to guarantee a clear community structure.

The natural question now is whether this observation (i.e., these industrial SAT instances are characterized by a clear community structure) is extensible to most of the application SAT benchmarks⁵. To this purpose, we carry out an analysis of all applications benchmarks that have been used in the SAT Competitions between 2010 and 2017, both included. This set contains a total of 2550 industrial SAT instances. In this experiment, we limit the RAM memory usage to 16GB.

In Table 4, we report some statistics (average, standard deviation, median, minimum and percentile 10%) about the modularity Q of the VIG of this set of benchmarks. We also report in this table the number of instances for which we could not compute the community structure due to the large amount of memory required for this computation.

It can be observed that both the average and the median of the modularity Q is extraordinarily high (with values higher than 0.8 in many cases). The standard deviation is always low, indicating that the modularity of most of the instances in each set is close to its average. There are, however, some extreme cases for which the modularity is low; this can be observed in the minimum value of each set. Nevertheless, these extreme cases represent a very small fraction of each set, since the 10th percentile have a much higher value in most of the cases. In fact, the value of the 10th percentile is high enough to conclude that most industrial instances exhibit a clear community structure. Finally, although the computation of the community structure returned a memory-out in some instances, it can be seen that this only happens in very few formulas.

^{5.} We restrict our analysis to the application benchmarks commonly used in the SAT community, i.e., the benchmarks of the SAT Competitions.

Benchmark	#inst.	avg	std	med	min	$p_{10\%}$	MO
SAT Race 2010	100	0.829	0.15	0.891	0.237	0.671	3.0%
SAT Competition 2011	300	0.836	0.13	0.877	0.222	0.689	2.0%
SAT Challenge 2012	600	0.835	0.14	0.885	0.231	0.633	1.8%
SAT Competition 2013	300	0.775	0.16	0.813	0.231	0.550	2.7%
SAT Competition 2014	300	0.772	0.24	0.837	0.050	0.544	2.0%
SAT Race 2015	300	0.746	0.19	0.794	0.061	0.457	8.0%
SAT Competition 2016	300	0.818	0.15	0.857	0.176	0.582	7.4%
SAT Competition 2017	350	0.668	0.26	0.688	0.182	0.197	0.0%
SAT Compts. 2010-2017	2550	0.785	0.19	0.846	0.049	0.545	3.7%

Table 4: Statistics about the modularity Q of the VIG of all industrial SAT instances used in the SAT Competitions from 2010 to 2017. MO stands for memory-out.

n	m/n	Q_{orig}	$Q_{learned}$
300	1.00	0.459	0.453
300	2.00	0.291	0.291
300	4.00	0.190	0.073
300	4.25	0.183	0.041
300	4.50	0.177	0.045
300	6.00	0.150	0.120
300	10.00	0.112	0.171

Table 5: Modularity Q of random 3-CNF formulas with 300 variables varying the clause/variable ratio m/n, for original formulas (Q_{orig}) , and formulas after adding all learned clauses kept by the solver when it finishes the search $(Q_{learned})$.

6. The Community Structure during SAT Solver Search

We want to investigate how CDCL techniques affect the community structure of the formula. The natural question is: even if the original formula shows a clear community structure, could it be the case that this structure is quickly destroyed during the search process? In other words, the learning mechanism *increases* the original formula with new learned clauses. How do these new clauses affect the community structure of the formula? Finally, even if the value of the modularity is not altered, can it be the case that the original partition of the formula is changed? In this section, we investigate these phenomena.

Again, we start our analysis with random formulas. In Table 5, we compare the modularity of the original formula Q_{orig} to the modularity of this formulas augmented with all learned clauses that the solver is keeping when it finishes the search $Q_{learned}$. The solver used to produce these learned clauses is MiniSat (Eén & Sörensson, 2003). It is interesting to observe that the closer to the peak transition region m/n = 4.25, the lower the modularity is with respect to the addition of learned clauses. A possible explanation is that

		VIG						CVIG				
Family	Q_{orig}	Q_{prep}	Q_{10^3}	Q_{10^4}	Q_{10^5}	Q_{orig}	Q_{prep}	Q_{10^3}	Q_{10^4}	Q_{10^5}		
2d-strip-pack	0.942	0.942	0.942	0.932	0.884	0.932	0.928	0.930	0.926	0.895		
bio	0.607	0.549	0.621	0.619	0.590	0.370	0.361	0.372	0.370	0.333		
crypto-aes	0.804	0.752	0.777	0.737	0.627	0.610	0.563	0.598	0.594	0.552		
crypto-des	0.952	0.929	0.945	0.929	0.717	0.498	0.473	0.503	0.532	0.496		
crypto-gos	0.639	0.641	0.621	0.522	0.424	0.633	0.623	0.613	0.531	0.419		
crypto-md5	0.784	0.780	0.850	0.847	0.825	0.510	0.544	0.531	0.538	0.558		
crypto-sha	0.558	0.641	0.644	0.641	0.577	0.562	0.584	0.584	0.568	0.475		
crypto-vmpc	0.239	0.239	0.238	0.227	0.178	0.398	0.398	0.397	0.397	0.241		
diagnosis	0.932	0.927	0.932	0.926	0.871	0.483	0.444	0.476	0.478	0.485		
hw-bmc	0.922	0.956	0.923	0.920	0.835	0.496	0.468	0.502	0.496	0.548		
hw-bmc-ibm	0.971	0.886	0.970	0.969	0.962	0.499	0.432	0.502	0.501	0.506		
hw-cec	0.857	0.785	0.853	0.825	0.765	0.478	0.461	0.482	0.476	0.506		
hw-velev	0.679	0.678	0.678	0.677	0.676	0.486	0.488	0.484	0.484	0.490		
planning	0.865	0.850	0.856	0.853	0.834	0.497	0.496	0.499	0.499	0.501		
schedule	0.894	0.781	0.896	0.885	0.817	0.474	0.359	0.454	0.452	0.487		
schedule-pesp	0.780	0.892	0.780	0.772	0.662	0.359	0.456	0.359	0.431	0.443		
sw-bitverif	0.878	0.801	0.872	0.845	0.728	0.506	0.568	0.504	0.509	0.484		
termination	0.775	0.695	0.764	0.674	0.619	0.525	0.525	0.521	0.494	0.456		

Table 6: Modularity Q_X of the formulas after X conflicts for VIG and CVIG models.

at the peak region we find the hardest instances, and the harder an instance is, the more clauses connecting distinct communities have to be learned, thus the lower the modularity becomes. Even though, the modularity in all cases is very low, and the presence of learned clauses does not contribute to increase the modularity of the original formula (as expected for random instances).

Then, we analyze the evolution of the community structure for the case of industrial SAT instances. As solving all industrial benchmarks is a costly task (notice that some formulas are not even solved in the competitions by any solver), we generate some set of learned clauses running the solver for a fixed number of conflicts and augmenting the original instances with the learned clauses the solver is keeping at that moment. In this experiment, we use MiniSat, and we stop the solver after 10³, 10⁴ and 10⁵ conflicts⁶.

In Table 6, we show the values of the modularities Q_{orig} and Q_{prep} of the original and preprocessed formulas, and the modularities Q_X of the formulas after $X = 10^3, 10^4, 10^5$ conflicts, for both the VIG and the CVIG models. We remark that these modularities are obtained with the LM algorithm on the *augmented* instances (i.e., original instances with learned clauses).

We can observe that the modularity weakly decreases as we add learned clauses, but it is still meaningful. Therefore, learning does not completely destroy the organization of the formula into (weakly) connected communities. This means that LM is able to find a partition of the (new) formula such that most of the edges connect variables of the same community.

^{6.} These numbers of conflicts are not related to the number of conflicts required to solve the formula, but they increase in one order of magnitude, so they can be useful to analyze the evolution of the search.

	VIG						
Family	Q_{prep}	$Q_{10^3}^{part}$	$Q_{10^4}^{part}$	$Q_{10^5}^{part}$			
2d-strip-packing	0.942	0.272	0.209	0.132			
bio	0.549	0.026	0.028	0.029			
crypto-aes	0.752	0.346	0.324	0.250			
crypto-des	0.929	0.361	0.351	0.245			
crypto-gos	0.641	0.122	0.097	0.059			
crypto-md5	0.780	0.277	0.272	0.250			
crypto-sha	0.641	0.121	0.122	0.107			
crypto-vmpc	0.239	0.076	0.057	0.046			
diagnosis	0.927	0.308	0.327	0.306			
hardware-bmc	0.886	0.715	0.702	0.632			
hardware-bmc-ibm	0.956	0.661	0.635	0.630			
hardware-cec	0.785	0.469	0.440	0.407			
hardware-velev	0.678	0.328	0.326	0.319			
planning	0.850	0.535	0.534	0.423			
scheduling	0.892	0.758	0.746	0.665			
scheduling-pesp	0.781	0.755	0.748	0.626			
software-bit-verif	0.801	0.569	0.547	0.449			
termination	0.695	0.428	0.372	0.313			

Table 7: Modularity Q_X^{part} of the formulas after X conflicts (for VIG), and using the partition of the original formula.

The question now is, even if the modularity does not decreases very much, could it be the case that the communities have changed? In other words, can it be the case that there is still a clear community structure but the partition of the formula into communities has totally changed?

If a considerable part of learning is performed locally inside each community, then the communities will not change. In VIG model, the set of vertexes is always the same (even with the addition of learned clauses). Notice that in this model, vertexes represent only variables, so no learned clause creates new nodes. However, these learned clauses do create new edges between the existing nodes. Therefore, we can use modularity as a quality measure to see how internal a learned clause is. Notice that modularity is a function of two parameters: a graph, and a partition of it. For a given partition of a graph, a new edge will increase the modularity iff it connects two nodes of the same community, otherwise modularity will decrease. Thus, using the partition of the original formulas, we can see if learning acts internally (i.e., connecting variables of the same community), or if it tends to connect variables of different communities.

We have conducted another experiment to see how learning changes such partition. In this experiment, we use the same formulas than before (original formulas augmented with learned clauses kept by the solver after 10^3 , 10^4 and 10^5 conflicts), but in contrast to the previous experiment, we use now the partition of the original formulas (i.e., without learned

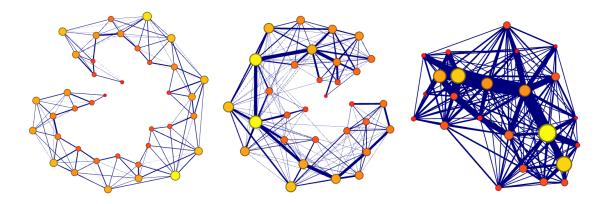


Figure 1: Graph of communities of the instance ibm-2002-22r-k60: original formula (left), solved formula considering *small* learned clauses (center), and solved formula considering *small* and *medium-sized* learned clauses (right). Nodes and edges are accordingly scaled by community size and weight, respectively.

clauses). We refer this modularity as Q^{part} . Notice that in the case we do not run the LM algorithm to compute a (possibly) new partition, but we give explicitly that partition (i.e., the partition of the original formula). Moreover, we can only use the VIG since the set of nodes is the same in both formulas: original instances and formula augmented with learned clauses. We recall that using the CVIG, each new (learned) clause adds a new clause-node to the graph.

In Table 7, we show the result of the modularity Q^{part} . The analysis of this experiment shows us that there is a drop-off in the modularity as we incorporate more learned clauses. In other words, the partition of the formula is changing. This means that, if we used explicitly the community structure to improve the efficiency of a SAT solver, to overcome this problem we would have to recompute such a partition (after some number of conflicts) to adjust it to the modified formula.

Let us represent this effect using the graph of communities⁷. This graph is built as follows. All nodes of the VIG (variables) that belong to the same community are merged into a single node in the graph of communities, and weighted edges are updated accordingly. The weight of the edge connecting communities A and B is the addition of the weights of the edges connecting one node from community A and one node from community B in the original graph.

In Figure 1 (left), we represent the graph of communities of the industrial formula ibm-2002-22r-k60. This instance has a modularity Q=0.91 and 35 communities. Glucose (Audemard & Simon, 2009) solved this formula keeping a total of 504964 learned clauses. We can recompute the graph of communities after adding some of these learned clauses to the original instance. In Figure 1 (center and right), we represent the graph of communities after adding small learned clauses (up to 10 literals), and medium-sized learned

^{7.} We cannot directly represent the VIG due to its large number of nodes (variables).

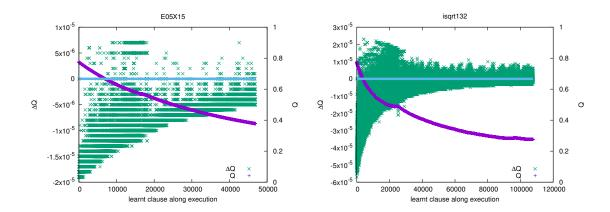


Figure 2: Impact of adding learned clauses on modularity, in instances E05X15 (left) and $isqrt1_32$ (right). Each point (x, y), with y measured in the left Y axis, represents a clause learned at instant x and increasing Q on y. We also represent the evolution of the modularity Q (using the right Y axis).

clauses (up to 50 literals), respectively. The modularity of these augmented instances is respectively 0.87 and 0.82, and the number of communities 29 and 24. In these graphs of communities, the node size is scaled according to the number of variables that belong to each community. Also, edges are scaled by their weights. Notice that edges weights are computed using the weights of the VIG (i.e., taking into account the length of the original clauses). The community structure is clear in all of these three graphs. However, as we consider more learned clauses, we can observe two phenomena. First, the number of communities (number of nodes in the graph of communities) decreases. This means that variables that originally belonged to distinct communities are now grouped into the same community. Second, the weight of the inter-communities edges increases. Therefore, from the two previous effects, we observe that the solver prefers to learn clauses containing variables of distinct (original) communities. For these reasons, in general clause learning contributes to decrease the modularity.

Finally, we want to determine how much each learned clause contributes to destroy the original organization of the formula. To this purpose, we can measure the increase of the modularity ΔQ that each learned clause produces. Notice that ΔQ is positive when most of the new edges generated by such clause connect nodes (variables) of the same community. Otherwise, ΔQ is negative.

After an extensive experimentation on a subset of UNSAT industrial instances, we see that, in general, each learned clause produces a decrease of the modularity (i.e., $\Delta Q < 0$), but this decrease is very small (i.e., $\Delta Q \approx 0$).

In Figure 2, we represent this analysis for the industrial instances E05X15 and isqrt1_32. Each point (x, y), with y measured in the left Y axis, represents a clause learned at instant x and increasing Q on y. We also represent (using the right Y axis) the current value of the modularity Q using the original partition of variables, along the execution. We can see

^{8.} As each clause of length l generates $\binom{l}{2}$ edges, it is hard to compute these graphs using long clauses.

that the contribution to increase or decrease the modularity is very small (i.e., $\Delta Q \approx 0$). Also, even when some learned clauses contribute to increase the value of Q, most of them do not (i.e., $\Delta Q < 0$), and thus Q tends to decrease.

Although we only represent these two benchmarks, we emphasize that we observed similar results in most industrial SAT instances studied. Therefore, we can conclude that, in general, learned clauses contribute to destroy the (original) community structure of the formula. It is not due to some particular clauses but rather a general phenomenon of the learning mechanism.

7. A Modularity-based Preprocessor to Detect Relevant Learned Clauses

Learning new clauses during the execution of the SAT solver is undoubtedly a crucial component of state-of-the-art CDCL SAT solvers; their success would not have been possibly achieved without the incorporation of clause learning within them. In fact, Sakallah and Marques-Silva (2011) conducted an analysis to determine which CDCL component contributes in a higher degree to the success of these solvers, and concluded it is indeed clause learning.

Clause learning can be seen as a two-sided effect. On the one hand, adding new redundant⁹ clauses avoids the solver to explore the same subspace(s) in the future. However, this makes the management of the clause database harder, since it can grow exponentially. This especially affects Unit Propagation (UP), since it is more costly to detect which clauses may propagate at each step. For this reason, memory was an important issue in the early versions of CDCL SAT solvers (Silva & Sakallah, 1999; Moskewicz, Madigan, Zhao, Zhang, & Malik, 2001; Eén & Sörensson, 2003), and some heuristics were proposed to remove some learned clauses periodically. On the other hand, these learned clauses guide the search to a particular subspace, where easier proofs are hopefully found. With this aim, Audemard and Simon (2009) propose LBD -Literal Block Distance—as a measure of quality of learned clauses, and they implement a very aggressive clause removal policy in their CDCL solver Glucose. Notice that in some cases, Glucose removes up to 95% of the learned clauses. Therefore, the objective is not any longer to keep as many learned clauses as possible (to achieve a good pruning of the search) without exceeding a good UP rate, but to keep as few -but relevant- learned clauses as possible (hence a good UP rate is certainly preserved) and achieve a good pruning with them.

The LBD of a learned clause is the number of distinct decision levels of its variables. The idea behind LBD is that literals propagated at the same decision level are tightly connected, and they may often be propagated once and again together. An interesting case are the learned clauses with LBD 2 (called *glue clauses*), which are kept forever in Glucose. Recently, it was shown that the LBD value is correlated to the number of distinct communities in the clause (Newsham et al., 2014). In this section, we show that we can use the community structure of the formula to detect relevant learned clauses.

Ansótegui et al. (2015) perform an interesting experiment to evaluate the contribution of learned clauses to the success of the solver, distinguishing between satisfiable and unsatisfiable SAT formulas. In particular, they compute the runtime t of a CDCL SAT solver

^{9.} Notice that learned clauses are redundant by definition, hence not strictly necessary.

Algorithm 3: Modularity-based SAT Instance Preprocessor (modprep)

```
Input: SAT Instance \Gamma
Output: SAT Instance \Gamma'

1 \Gamma' := \Gamma;
2 C := communityStructure(\Gamma);
3 foreach pair (c_i, c_j) of connected communities of C do

4 | Solver s;
5 | s.solve(c_i \cup c_j);
6 | if s == UNSAT then
7 | \Gamma return \varnothing;
8 | \Gamma' := \Gamma' \cup s.learnedClauses;
9 return \Gamma';
```

on a set of benchmarks.¹⁰ Then, they repeat the same execution of the solver, stopping at pt, for some fixed $p \in (0,1)$, and generating a new formula containing all original clauses plus all learned clauses stored in the solver at that stage. Then, they compute the time t' needed to solve these augmented formulas. They detect that, for most unsatisfiable formulas, $t \approx pt + t'$. However, in the case of satisfiable formulas t and pt + t' are very different (in most cases $pt + t' \gg t$, especially for big values of p). This is, clause learning is not the only component in play. Notice that this experiment is equivalent to removing all activity counters used by the heuristic after time pt, and this may dramatically worsen the performance of the solver when the formula is satisfiable. So, the natural question is whether it is possible to detect very relevant clauses that also help the solver to guide the search in satisfiable instances.

In the previous sections, we concluded that real-world SAT instances usually have high modularity, and that clause learning tends to destroy their (original) community structure, but it does it slowly. This suggests that *good* learned clauses must contribute to destroy this structure in a *low* degree. This is, these good clauses are precisely those that connect few communities. In this section, we present an application that exploits the community structure to detect relevant learned clauses, and we show that detecting these clauses may result into an improvement on the performance of the SAT solver in satisfiable instances without altering its performance on unsatisfiable ones. We present this application as a preprocessing technique, so it can be easily incorporated into any existing solver.

This preprocessor, called *Modularity-based SAT Instance Preprocessor* (**modprep**), is presented in Algorithm 3. It augments the original formula with some learned clauses based on its community structure. This algorithm proceeds as follows. First, it computes the community structure of the original formula (line 2).¹¹ This way, the set of clauses of the

^{10.} In fact, they measure the evolution of the solver in terms of number of generated conflicts, but the conclusion is essentially the same using runtime.

^{11.} In particular, we compute the community structure of the VIG (which assigns each variable to a certain community), and then assign each clause to the most frequent community among its variables (in case of ties, the clause is randomly assigned to one of the most frequent communities among its variables). Compared to the CVIG, the obtained results with VIG are very similar, but it is more efficient to compute them in practice due to the smaller size of VIG (VIG has a smaller number of nodes and edges).

formula is split into disjoint communities. Then, for each pair of connected communities, ¹² it creates a subformula containing all the clauses belonging to both communities, and solves it (line 5). If this subformula is UNSAT, it returns the empty clause, i.e., the original formula is unsatisfiable. Otherwise, the original instance is augmented with the clauses the solver learned for solving such subformula (line 8). Finally, it returns this augmented instance.

In our experiments, the core SAT solver used by our preprocessing technique (used to solve all subformulas –see Line 4 in Alg. 3–) is MiniSat. A natural question is whether the number of clauses learned in this process depends on the solver used by the preprocessor. In order to check it, if we use Glucose instead of MiniSat for solving all subformulas, the resulting number of learned clauses is very similar, with no significant difference between them. This is because all subformulas are extremely easy, and thus, the choice about the solver used in Alg. 3 does not seem to alter the output of the algorithm in terms of number of learned clauses computed.

Notice that the previous algorithm imposes a very strong condition, which is solving all subformulas between two connected communities and keeping all learned clauses found in this process. This could be further refined. For example, in case we incorporated the number of communities in the clause as an heuristics for deciding clause deletion, instead of using it in the preprocessing, we conjecture that improvements would be even greater than what we observe in this experiment. Moreover, this preprocessing step could be heuristically applied during the search in the flavor of inprocessing approaches (Järvisalo, Heule, & Biere, 2012).

Although we will show that this approach works experimentally, we may wonder why these learned clauses indeed improve the performance of the solver. It is worth noticing that, by construction, these learned clauses are composed of at most 2 communities, and thus are clearly related to the notion of *glue clauses* aforementioned. In addition, as shown previously, learned clauses contribute to destroy the original community structure, but do it slowly. We consider that the natural case to achieve such a "slow destruction" behavior is to learn clauses connecting pairs of communities. Notice that a solver not aware of the community structure may remove them, unless, as we do, these clauses are added in a preprocessing step as original clauses, so the solver is forced to keep them.

7.1 Experimental Evaluation

We now present an experimental evaluation of the modularity-based preprocessor modprep. Since this tool can be easily incorporated into any SAT solver, in our evaluation we select a number of CDCL solvers and evaluate their performance with and without using modprep. In particular, we compare the running time of solving an instance by a certain solver (without using modprep) with respect to the running time of this preprocessor on that instance plus the solving time of that solver on the output (augmented) instance returned by modprep.

When modprep fails to compute the augmented formula Γ' (see Alg. 3, line 9), it returns the input formula Γ . This happens, for instance, when the formula is so huge that the systems does not have enough memory to compute its community structure (i.e., memory-

^{12.} Two communities a and b are connected if there exists at least one variable that appears in a clauses of community a and in a clause of community b.

	Glue	cose	Mapl	eSAT	Ling	eling	Min	iSat	
modprep used?	No	Yes	No	Yes	No	Yes	No	Yes	
				Only	SAT				
SAT Race 2010	23	22	22	22	21	21	22	22	
SAT Competition 2011	95	91	103	<u>105</u>	96	88	94	98	
SAT Challenge 2012	248	248	256	<u>258</u>	245	238	248	251	
SAT Competition 2013	129	124	124	<u>131</u>	103	97	116	$\bf 125$	
SAT Competition 2014	104	110	111	<u>116</u>	103	102	97	99	
SAT Race 2015	138	140	155	<u>157</u>	143	139	130	135	
SAT Competition 2016	62	64	<u>67</u>	<u>67</u>	58	53	63	60	
SAT Competition 2017	79	80	<u>97</u>	96	79	70	88	89	
Total SAT	878	879	935	952	848	808	858	879	
		Only U							
SAT Race 2010	63	62	64	64	62	62	58	58	
SAT Competition 2011	123	120	125	123	<u>131</u>	130	98	96	
SAT Challenge 2012	304	304	312	312	317	<u>318</u>	255	259	
SAT Competition 2013	121	115	123	<u>124</u>	106	105	67	69	
SAT Competition 2014	122	122	123	120	<u>135</u>	<u>135</u>	71	70	
SAT Race 2015	104	105	107	106	<u>109</u>	<u>109</u>	73	7 5	
SAT Competition 2016	86	81	82	81	95	<u>97</u>	61	61	
SAT Competition 2017	91	91	94	94	94	<u>94</u>	68	7 0	
Total UNSAT	1014	1000	1030	1024	1049	<u>1050</u>	751	758	
				SAT +	UNSAT				
SAT Race 2010	<u>86</u>	84	<u>86</u>	<u>86</u>	83	83	80	80	
SAT Competition 2011	218	211	<u>228</u>	<u>228</u>	227	218	192	194	
SAT Challenge 2012	552	552	568	<u>570</u>	562	556	503	510	
SAT Competition 2013	250	239	247	255	209	202	183	194	
SAT Competition 2014	226	232	234	236	<u>238</u>	237	168	169	
SAT Race 2015	242	245	262	<u>263</u>	252	248	203	210	
SAT Competition 2016	148	145	149	148	<u>153</u>	150	124	121	
SAT Competition 2017	170	171	<u>191</u>	190	173	164	156	159	
Total SAT+UNSAT	1892	1879	1965	<u>1976</u>	1897	1858	1609	1637	

Table 8: Number of solved instances with and without the modularity-based preprocessor modprep, on the application instances of all SAT Competitions from 2010 to 2017. For each solver and competition, in bold it is marked the best choice among using or not using modprep. The best solver for each competition (row) is underlined.

out). Therefore, in this case, both solvers (i.e., with and without modprep) are solving the same formula Γ , but their running times may differ, since we take into account the running time spent by the preprocessor.

In our experimental evaluation, we use all application SAT benchmarks used in the SAT Competition from 2010 to 2017 (both included). Recall that this set contains a total

of 2550 SAT instances. We evaluate four well-known CDCL SAT solvers. Namely, they are Glucose (Audemard & Simon, 2009), MapleSAT, using its version with LRB (Liang, Ganesh, Poupart, & Czarnecki, 2016), Lingeling (Biere, 2013), and MiniSat (Eén & Sörensson, 2003). Notice that Glucose, MapleSAT and Lingeling have been ranked as some of the best solvers in the last competitions, whereas MiniSat is possibly the most famous CDCL SAT solver, in which many other solvers are based on. The experiments were carried out limiting the memory usage to 16GB, and using a timeout of 5000 seconds. The preprocessor modprep is executed with a timeout of 100 seconds

First, we evaluate how expensive is running the preprocessor modprep described in Alg. 3. Notice that this algorithm can be split into two steps: i) computing the community structure to partition the input formula into subformulas; and ii) solving them. On the set of 2550 application SAT instances we use in our experiments, this tool is able to correctly compute the community structure of 2247 formulas. This represents a 88.15% of the set. The average runtime is 7.08 seconds, with a median of 1.37 seconds and a percentile 95 of 40.56 seconds. Therefore, this is a very fast step. The second step is a bit slower, so it times out in some instances. In particular, this tool is able to finish in 2158 instances (a 84.66% of the total) within the timeout of 100 seconds. In this case, the average runtime is 12.36 seconds, with a median of 3.17 seconds and a percentile 95 of 65.22 seconds. Therefore, for most of the instances, running modprep is fast.

As said before, the preprocessor *modprep* sometimes times out. We have detected that in some (but very few) cases, a certain subformula might be extremely hard, so solving such a subformula is almost as hard as solving the original formula. Notice that if the preprocessor fails to finish, it returns the original instance. However, the running time of a certain solver using *modprep* may differ of the one without using it, although they may be solving the same instance. This is due to the time spent by the preprocessor.

In Table 8, we represent the results of this experiment. In particular, we detail the number of solved instances by each of the four solvers (Glucose, MapleSAT, Lingeling and MiniSat) with and without using the modularity-based preprocessor *modprep*, distinguishing between three categories: SAT+UNSAT, SAT only and UNSAT only, on application benchmarks used in the SAT Competitions from 2010 and 2017.

For satisfiable instances, we achieved in many cases an improvement on the performance of Glucose, MapleSAT and MiniSat. For instance, Glucose improves its performance on 4 of these 8 competitions sets (and ties in another one). In fact, the best choice among the 8 evaluated solvers (4 solvers with and without modprep) is, in most of the cases, MapleSAT enhanced with our technique.

In the case of unsatisfiable instances, we mostly achieved improvements in MiniSat, and in some cases, in the other three solvers. However, the differences between using and not using the preprocessor seem to be small. In this case, the best solver in the aggregated set of all competitions is Lingeling enhanced with *modprep*.

On the set of all instances (i.e., SAT+UNSAT), we observe that, in general, the solvers MapleSAT and MiniSat, and in some cases the solver Glucose, improve their performance. On the contrary, we do not achieve better results for Lingeling, because the performance on satisfiable instances is much worse when the solver is enhanced with the preprocessor, so the good results on unsatisfiable instances are not enough to achieve an overall improvement in this solver. However, in the other three solvers, we can observe clear improvements in

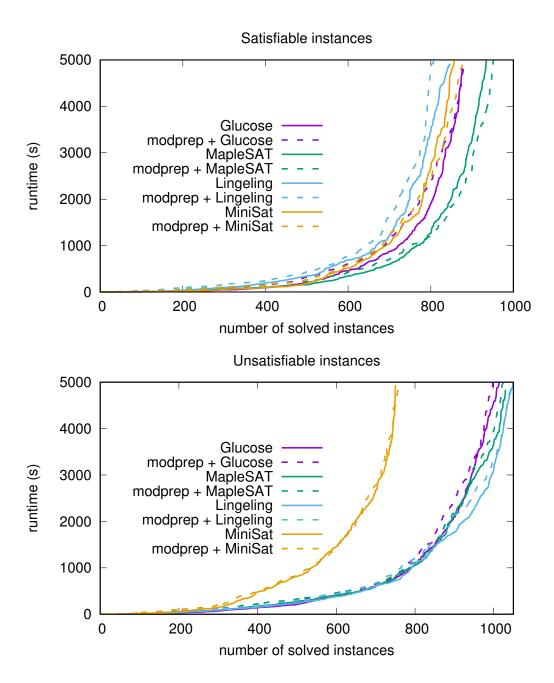


Figure 3: Cactus plot representing the results of the solvers Glucose, MapleSAT, Lingeling and MiniSat with and without using the modularity-based preprocessor *mod-prep*, on the aggregated set composed of all application instances from the SAT Competitions from 2010 to 2017, distinguishing between satisfiable (top) and unsatisfiable (bottom) instances.

many cases, for the union of satisfiable and unsatisfiable instances. In most of the cases, this is due to the important improvements achieved on satisfiable instances.

In Fig. 3, we represent the cactus plot (i.e., number of instances solved in a certain wall clock time) of these four solvers with and without using *modprep*, on the aggregated set of all SAT Competitions between 2010 and 2017, distinguishing between satisfiable and unsatisfiable instances. We recall that the running times of the solvers using *modprep* include the running time of the preprocessor.

On unsatisfiable instances, incorporating the preprocessor does not seem to affect solver performance. This observation suggests that detecting relevant learned clauses may be especially important for satisfiable formulas, as Ansótegui et al. (2015) suggested.

On satisfiable instances, however, it can be observed clear improvements in MapleSAT and MiniSat when the preprocessor is incorporated, and a very small improvement in Glucose. But this figure allows us to see another interesting observation: there is a tendency of higher improvements for larger timeouts. This is possibly due to the time spent by the preprocessor in very easy instances. For those formulas, the preprocessor only adds an extra overhead to the solving time. However, it seems that the improvements of using the preprocessor become more clear in harder instances, i.e., the ones that require longer runtimes to be solved. This is clearly seen for MapleSAT and MiniSat, and it seems to be the case for Glucose. In fact, preliminary results with a much longer timeout confirm this observation for the solver Glucose as well (Ansótegui et al., 2015).

These results suggest that the community structure of industrial SAT formulas is not a simple artifact, but it captures a relevant feature of the underlying structure of these instances, which partially explains the distinct performance of SAT solvers on random and industrial formulas, and which can be exploited by modern SAT solvers.

8. Conclusions

Inspired by complex networks, we have studied one decisive feature of the underlying structure of industrial SAT formulas, representing them as graphs. The classical Erdös-Rényi model for generating random graphs cannot be used for studying real-world networks, since they exhibit some particular structural properties. In the case of SAT instances, this model is appropriate to study random formulas, but not for modeling industrial instances. These instances are characterized by a particular structure, which may explain their distinct nature w.r.t. random formulas. In particular, we have analyzed the community structure, or the modularity, of these benchmarks. Moreover, we have studied how this structure evolves during the execution of a CDCL SAT solver. Finally, inspired by the observations on our analysis, we have proposed an application that explicitly exploits the community structure of the formula to detect relevant clauses, and learning those clauses results into an overall improvement on the performance of several CDCL SAT solvers, especially on satisfiable formulas.

We have seen that most industrial instances exhibit a clear community structure (whereas random formulas do not). This means that we can find a partition of the formula into communities in which variables are highly interconnected. In general, industrial formulas have a exceptionally high modularity, greater than 0.8 in many cases. Notice that in other kind of networks, values greater than 0.7 are rare.

Also, we have analyzed on this structure the effect of learning new clauses during the search of the SAT solver. Interestingly, most of the learned clauses tend to connect variables of different communities. As a consequence, learning new clauses destroys the original structure of the formula. However, this occurs very slowly, since each learned clause contributes very little to the decrease of the modularity. This behavior is observed in all benchmarks analyzed. Therefore, it seems that the solver performs the search destroying the original community organization of the formula.

Finally, we have presented a preprocessing technique that modifies any input formula by adding to it some relevant learned clauses, found by exploiting the community structure of the instance. In particular, we use the community structure to split the formula into many subformulas, each containing a pair of connected communities. These subformulas are solved in order to learn the set of clauses that is added to the original instance. Notice that these clauses only contain, at most, variables of two distinct communities, and hence are closely related to the concept of glue clauses used in the CDCL SAT solver Glucose (i.e., learned clauses whose LBD value is 2). In practice, this preprocessing step is efficiently computed. Based on the results of our empirical evaluation, we conclude that enhancing a SAT solver with such a preprocessing techniques is beneficial in many cases, especially for satisfiable instances.

We think that the present study provides a step towards an explanation of why some SAT solvers perform better on industrial instances, and others on random SAT formulas. Moreover, the better understanding of this structure in real-world instances has led to the improvement of existing SAT solvers (Martins et al., 2013; Neves et al., 2015; Sonobe et al., 2014). This analysis also serves as basis for new random SAT generation models that produce more realistic pseudo-industrial random instances (Giráldez-Cru & Levy, 2015, 2016, 2017). This problem is distinguished as one of the 10 challenge problems in SAT (Selman et al., 1997; Selman, 2000; Kautz & Selman, 2003, 2007). Understanding the structure of industrial instances is a first step towards the development of random instance generators, reproducing the features of industrial instances. These generators can be used to support the testing of industrial SAT solvers under development.

Acknowledgments

This work is partially supported by the EU H2020 Research and Innovation Programme under the LOGISTAR project (Grant Agreement No. 769142), MINECO-FEDER projects RASO (TIN2015-71799-C2-1-P) and TASSAT3 (TIN2016-76573-C2-2-P), the Spanish Ministerio de Economía y Competitividad under the EXASOCO project (ref. PGC2018-101216-B-I00), including European Regional Development Funds (ERDF). The third author is also supported by a MICINN Juan de la Cierva fellowship (ref. FJCI-2017-32420).

References

Albert, R., Jeong, H., & Barabási, A.-L. (1999). The diameter of the WWW. Nature, 401, 130–131.

Ansótegui, C., Bonet, M. L., Giráldez-Cru, J., & Levy, J. (2014). The fractal dimension

- of SAT formulas. In *Proc. of the 7th Int. Joint Conf. on Automated Reasoning (IJ-CAR'14)*, pp. 107–121.
- Ansótegui, C., Bonet, M. L., & Levy, J. (2009a). On the structure of industrial SAT instances. In *Proc. of the 15th Int. Conf. on Principles and Practice of Constraint Programming (CP'09)*, pp. 127–141.
- Ansótegui, C., Bonet, M. L., & Levy, J. (2009b). Towards industrial-like random SAT instances. In *Proc. of the 21st Int. Joint Conf. on Artificial Intelligence (IJCAI'09)*, pp. 387–392.
- Ansótegui, C., Bonet, M. L., & Levy, J. (2019). Scale-free random SAT instances. *CoRR*, *abs/1708.06805*.
- Ansótegui, C., Giráldez-Cru, J., & Levy, J. (2012). The community structure of SAT formulas. In *Proc. of the 15th Int. Conf. on Theory and Applications of Satisfiability Testing (SAT'12)*, pp. 410–423.
- Ansótegui, C., Giráldez-Cru, J., Levy, J., & Simon, L. (2015). Using community structure to detect relevant learnt clauses. In *Proc. of the 18th Int. Conf. on Theory and Applications of Satisfiability Testing (SAT'15)*, pp. 238–254.
- Audemard, G., & Simon, L. (2009). Predicting learnt clauses quality in modern SAT solvers. In *Proc. of the 21st Int. Joint Conf. on Artificial Intelligence (IJCAI'09)*, pp. 399–404.
- Barber, M. J. (2007). Modularity and community detection in bipartite networks. *Phys. Rev. E*, 76(6), 066102.
- Baud-Berthier, G., Giráldez-Cru, J., & Simon, L. (2017). On the community structure of bounded model checking SAT problems. In *Proc. of the 20th Int. Conf. on Theory and Applications of Satisfiability Testing (SAT'17)*, pp. 65–82.
- Biere, A. (2013). Lingeling, Plingeling and Treelingeling entering in the SAT competition 2013. In *Proc. of SAT Competition 2013*, pp. 51–52.
- Biere, A., & Sinz, C. (2006). Decomposing SAT problems into connected components. JSAT, 2(1-4), 201-208.
- Blondel, V. D., Guillaume, J.-L., Lambiotte, R., & Lefebvre, E. (2008). Fast unfolding of communities in large networks. *Journal of Statistical Mechanics: Theory and Experi*ment, 2008(10), P10008.
- Brandes, U., Delling, D., Gaertler, M., Görke, R., Hoefer, M., Nikoloski, Z., & Wagner, D. (2008). On modularity clustering. *IEEE Trans. on Knowledge and Data Engineering*, 20(2), 172–188.
- Burg, S., Kaufmann, M., & Kottler, S. (2012). Creating industrial-like sat instances by clustering and reconstruction. In *Proc. of the 15th Int. Conf. on Theory and Applications of Satisfiability Testing (SAT'12)*, pp. 471–472.
- Clauset, A., Newman, M. E. J., & Moore, C. (2004). Finding community structure in very large networks. *Phys. Rev. E*, 70(6), 066111.
- Dechter, R. (2003). Constraint Processing. Morgan Kaufmann.

- Eén, N., & Biere, A. (2005). Effective preprocessing in SAT through variable and clause elimination. In *Proc. of the 8th Int. Conf. on Theory and Applications of Satisfiability Testing (SAT'05)*, pp. 61–75.
- Eén, N., & Sörensson, N. (2003). An extensible SAT-solver. In *Proc. of the 6th Int. Conf.* on Theory and Applications of Satisfiability Testing (SAT'03), pp. 502–518.
- Erdós, P., & Rényi, A. (1959). On random graphs. Publicationes Mathematicae, 6, 290–297.
- Fortunato, S. (2010). Community detection in graphs. *Physics Reports*, 486(3-5), 75 174.
- Gent, I. P., Hoos, H. H., Prosser, P., & Walsh, T. (1999). Morphing: Combining structure and randomness. In *Proc. of the 16th Nat. Conf. on Artificial Intelligence (AAAI'99)*, pp. 654–660.
- Giráldez-Cru, J., & Levy, J. (2015). A modularity-based random SAT instances generator. In *Proc. of the 24th Int. Joint Conf. on Artificial Intelligence (IJCAI'15)*, pp. 1952–1958.
- Giráldez-Cru, J., & Levy, J. (2016). Generating SAT instances with community structure. Artif. Intell., 238, 119–134.
- Giráldez-Cru, J., & Levy, J. (2017). Locality in random SAT instances. In *Proc. of the 26th Int. Joint Conf. on Artificial Intelligence (IJCAI'17)*, pp. 638–644.
- Gomes, C. P., & Selman, B. (1997). Problem structure in the presence of perturbations. In *Proc. of the 14th Nat. Conf. on Artificial Intelligence (AAAI'97)*, pp. 221–226.
- Hogg, T. (1996). Refining the phase transition in combinatorial search. Artif. Intell., 81 (1-2), 127–154.
- Järvisalo, M., Heule, M., & Biere, A. (2012). Inprocessing rules. In *Proc. of the 6th Int. Joint Conf. on Automated Reasoning (IJCAR'12)*, pp. 355–370.
- Järvisalo, M., & Niemelä, I. (2008). The effect of structural branching on the efficiency of clause learning SAT solving: An experimental study. *J. Algorithms*, 63, 90–113.
- Katebi, H., Sakallah, K. A., & Marques-Silva, J. P. (2011). Empirical study of the anatomy of modern SAT solvers. In *Proc. of the 14th Int. Conf. on Theory and Applications of Satisfiability Testing (SAT'11)*, pp. 343–356.
- Katsirelos, G., & Simon, L. (2012). Eigenvector centrality in industrial SAT instances. In *Proc. of the 19th Int. Conf. on Principles and Practice of Constraint Programming* (CP'12), pp. 348–356.
- Kautz, H. A., & Selman, B. (2003). Ten challenges redux: Recent progress in propositional reasoning and search. In *Proc. of the 9th Int. Conf. on Principles and Practice of Constraint Programming (CP'03)*, pp. 1–18.
- Kautz, H. A., & Selman, B. (2007). The state of SAT. Discrete Applied Mathematics, 155(12), 1514–1524.
- Liang, J. H., Ganesh, V., Poupart, P., & Czarnecki, K. (2016). Learning rate based branching heuristic for SAT solvers. In *Proc. of the 19th Int. Conf. on Theory and Applications of Satisfiability Testing (SAT'16)*, pp. 123–140.

- Malitsky, Y., Merschformann, M., O'Sullivan, B., & Tierney, K. (2016). Structure-preserving instance generation. In *Proc. of the 10th Learning and Intelligen Optimization Conference (LION'16)*, p. accepted.
- Martins, R., Manquinho, V. M., & Lynce, I. (2013). Community-based partitioning for maxsat solving. In *Proc. of the 16th Int. Conf. on Theory and Applications of Satisfiability Testing (SAT'13)*, pp. 182–191.
- Moskewicz, M. W., Madigan, C. F., Zhao, Y., Zhang, L., & Malik, S. (2001). Chaff: Engineering an efficient SAT solver. In *Proc. of the 38th Design Automation Conf.* (DAC'01), pp. 530–535.
- Neves, M., Martins, R., Janota, M., Lynce, I., & Manquinho, V. M. (2015). Exploiting resolution-based representations for MaxSAT solving. In *Proc. of the 18th Int. Conf. on Theory and Applications of Satisfiability Testing (SAT'15)*, pp. 272–286.
- Newman, M. E. J. (2004). Fast algorithm for detecting community structure in networks. *Phys. Rev. E*, 69(6), 066133.
- Newman, M. E. J., & Girvan, M. (2004). Finding and evaluating community structure in networks. *Phys. Rev. E*, 69(2), 026113.
- Newsham, Z., Ganesh, V., Fischmeister, S., Audemard, G., & Simon, L. (2014). Impact of community structure on SAT solver performance. In Proc. of the 17th Int. Conf. on Theory and Applications of Satisfiability Testing (SAT'14), pp. 252–268.
- Newsham, Z., Lindsay, W., Ganesh, V., Liang, J. H., Fischmeister, S., & Czarnecki, K. (2015). SATGraf: Visualizing the evolution of SAT formula structure in solvers. In *Proc. of the 18th Int. Conf. on Theory and Applications of Satisfiability Testing* (SAT'15), pp. 62–70.
- Raghavan, U. N., Albert, R., & Kumara, S. (2007). Near linear time algorithm to detect community structures in large-scale networks. *Phys. Rev. E*, 76(3), 036106.
- Sakallah, K. A., & Marques-Silva, J. (2011). Anatomy and empirical evaluation of modern SAT solvers. *Bulletin of the EATCS*, 103, 96–121.
- Selman, B. (2000). Satisfiability testing: Recent developments and challenge problems. In *Proc. of the 15th Annual IEEE Symposium on Logic in Computer Science (LICS'00)*, p. 178.
- Selman, B., Kautz, H. A., & McAllester, D. A. (1997). Ten challenges in propositional reasoning and search. In *Proc. of the 15th Int. Joint Conf. on Artificial Intelligence (IJCAI'97)*, pp. 50–54.
- Silva, J. P. M., & Sakallah, K. A. (1999). GRASP: A search algorithm for propositional satisfiability. *IEEE Trans. Computers*, 48(5), 506–521.
- Simon, L. (2014). Post mortem analysis of SAT solver proofs. In *Proc. of the 5th Pragmatics* of SAT Workshop, pp. 26–40.
- Slater, A. (2002). Modelling more realistic SAT problems. In *Proc. of the 15th Australian Joint Conf. on Artificial Intelligence (AJCAI'02)*, pp. 591–602.

- Sonobe, T., Kondoh, S., & Inaba, M. (2014). Community branching for parallel portfolio SAT solvers. In *Proc. of the 17th Int. Conf. on Theory and Applications of Satisfiability Testing (SAT'14)*, pp. 188–196.
- Walsh, T. (1999). Search in a small world. In *Proc. of the 16th Int. Joint Conf. on Artificial Intelligence (IJCAI'99)*, pp. 1172–1177.
- Walsh, T. (2001). Search on high degree graphs. In *Proc. of the 17th Int. Joint Conf. on Artificial Intelligence (IJCAI'01)*, pp. 266–274.
- Watts, D. J., & Strogatz, S. H. (1998). Collective dynamics of 'small-world' networks. Nature, 393, 440–442.
- Williams, R., Gomes, C. P., & Selman, B. (2003). Backdoors to typical case complexity. In *Proc. of the 18th Int. Joint Conf. on Artificial Intelligence (IJCAI'01)*, pp. 1173–1178.