15-dB Differential Link-Loss UDWDM-PON with Direct Beat Phase Modulated DFBs

J. Camilo Velásquez, *Student Member, IEEE*, Iván N. Cano, Victor Polo, Marc Domingo and Josep Prat, *Member, IEEE*

Abstract—A 15 dB differential link-loss ultra-dense wavelength division multiplexing passive optical network (UDWDM-PON) with two optical network units (ONU) spectrally spaced 6.25 GHz is experimentally implemented and tested. The ONU transmitters consist of direct phase modulated distributed feedback lasers (DFB) through a digital beat signal, whose amplitude and duty cycle are optimized for maximum phase variations, avoiding the need for an analogue equalizer. We achieved receiver sensitivities of -53 dBm, -50.5 dBm, and -45 dBm for bit rates of 1.25 Gb/s, 2.5 Gb/s, and 5 Gb/s respectively at BER = $4 \cdot 10^{-3}$ with an intradyne coherent receiver.

Index Terms—Beat phase modulation, coherent detection, DFB, directly modulated laser (DML), UDWDM-PON.

I. INTRODUCTION

In recent years the development of commercial coherent transceivers has increased the capacity of long haul links. Its interest towards access networks in ultra-dense wavelength spacing has thus revamped. However, for this technology to be commercially attractive in access networks, the terminal units should be simple and as a result, cost-effective [1]. Furthermore, as the bandwidth (BW) requirements are different for each user, the transmitter (Tx) and receiver (Rx) should preferably adapt to the demanded bitrate (Rb).

The most popular Tx in passive optical networks (PON) is a directly modulated laser (DML) due to its simplicity and lower cost as compared to external modulation [2]. Traditionally the output power of the DML is varied with the data signal producing an intensity modulation (IM) with high chirp broadening. Recently, a DML with phase modulation (PM) was proposed as Tx for UDWDM-PON [3]. In order to obtain a PM, a derivative analogue pre-equalizer based on a simple passive network was used. It related the inherent frequency modulation caused by the laser chirp to a PM. Though, the passive network had to be adapted when the Rb was modified to avoid performance penalties.

Iván N. Cano is now with Huawei Technologies ERC, München 80992, Germany (e-mail: <u>ivan.cano@tsc.upc.edu</u>).

In [4] we presented a DML driven by a digital beat signal to produce an optical PM, with no need for an analogue equalizer. The modulating data had three levels, and its amplitude and duty cycle (d-c) were adjusted.

In this work, we detail the setting of the beat signal parameters for several Rb, add the sensitivity penalty when they are not optimized and furthermore find out the minimum channel spacing (CS) for several differential link-losses in the PON. We carry out tests at 1.25 Gb/s, 2.5 Gb/s, and 5 Gb/s achieving Rx sensitivities of -53 dBm, -50.5 dBm and -45 dBm respectively for a target forward error correction (FEC) of BER = 4.10^{-3} [5]. With this simple direct phase modulated Tx a CS of 6.25 GHz and a differential link-loss of 15 dB is obtained at 2.5 Gb/s.

II. EXPERIMENTAL SETUP

The PON setup with two users is depicted in Fig. 1. The two Tx and Rx can operate in either upstream or downstream. Tx₁ consisted of a directly modulated distributed feedback laser (DFB) which had 4 MHz linewidth, 10 GHz modulation bandwidth and emitted at $\lambda_1 = 1544.9$ nm. Data was a 2¹⁵-1 pseudo random binary sequence (PRBS) differentially encoded and digitally equalized by means of a 1-tap finite impulse response (FIR) filter. The result was a three level signal whose duty cycle was adjusted digitally. The data signal was uploaded into an arbitrary waveform generator (AWG) and the output power was varied by means of an 8 GHz electrical amplifier (SHF98P). The DFB was biased at 75 mA in the regime where transient chirp is reduced. The electrical waveform directly modulated the DFB producing both an IM and a proportional adiabatic chirp [6]. The latter shifted the phase of the optical signal and was controlled by adjusting the amplitude and d-c [7]. As a result, an optical differential phase shift keying (DPSK) signal was generated. Tx₂ was identical to Tx_1 with a 3 MHz linewidth, 2.5 GHz modulation bandwidth DFB at $\lambda_2 = 1544.95$ nm. Thus, the spectral separation between users was set to 6.25 GHz. Data was also a PRBS 2¹⁵-1 with a different seed to keep it uncorrelated with respect to Tx_1 data and with equal launched power of 0 dBm. Then they were combined in an optical 3 dB coupler and sent through 25 km of single mode fiber (SMF). Afterwards, a variable optical attenuator (VOA) emulated the coupling losses and limited the power into the Rx.

The Rx was based on intradyne detection with a 3x3 optical

This work was supported in part by the Spanish Ministry of Science and Innovation FLIPER project TEC2015-70835-R and by the AGAUR under grant 2016FI_B 00758.

J. Camilo Velásquez, Victor Polo, Marc Domingo and Josep Prat are with the Department of Signal Theory and Communications, Universitat Politècnica de Catalunya, Barcelona 08034, Spain (e-mail: juavelasquez@tsc.upc.edu; polo@tsc.upc.edu; marc.domingo.ribe@alu-etstb.upc.edu; jprat@tsc.upc.edu).

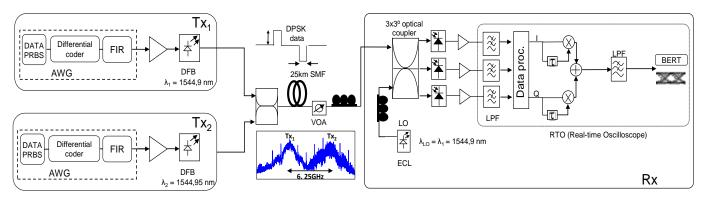


Fig. 1. Experimental schematics setup. The insets show the transmitted spectrum for both users Tx_1 and Tx_2 at Rb = 1.25 Gb/s and spaced 6.25 GHz.

coupler which mixed the optical signal with a local oscillator (LO). The LO was a 100 kHz linewidth external cavity laser (ECL) with 0 dBm optical power emitting at $\lambda_{LO} = \lambda_1 = 1544.9$ nm. The three outputs of the optical coupler were detected with 10 GHz p-i-n- photodiodes (PDs) followed by low-noise electrical amplifiers. The electrical signals were low-pass filtered at Rb, sampled and processed with a 50 GSa/s real-time oscilloscope. Then it were combined to obtain the inphase (I) and quadrature (Q) components as described in [8]. Each of the I and Q components were differentially demodulated and then added. Afterwards, the samples passed through a 4th order low-pass filter at cutoff frequency of Rb and the BER was computed. The Rx can be implemented in real-time with digital processing as demonstrated in [9].

III. RESULTS

When directly modulating a laser, there is an intrinsic frequency modulation (FM) produced by the laser chirp. The laser FM is related to a PM by an integral term. The instant phase of a DML can be written as [10]:

$$\varphi(t) = 2\pi \int \Delta f(t) dt = \frac{\alpha}{2} \left(\ln P(t) + \int \kappa P(t) dt \right)$$
(1)

where P(t) is the signal power, α is the laser enhancement factor and κ is the adiabatic chirp coefficient. At mid frequencies, the second term of (1), i.e. the adiabatic chirp, dominates. From (1) we observe that the phase depends on both the power and the time period of the signal.

To study this relation, we varied the amplitude and duty cycle of the modulating signal and measured the phase shift produced by the directly modulated DFB in optical back to back (btb). The results are plotted in Fig. 2a and Fig. 2b for Rb = 1.25 Gb/s and 2.5 Gb/s respectively. The Rx measured the phase received from the computed I and Q components (constellations in the insets of Fig. 2) of 2^{15} bits. The same measurement was performed with Rb of 5 Gb/s obtaining comparable results. The level lines in Fig. 2 were normalized to π radians phase. We observe inside the $0.8 \cdot \pi$ area the required amplitude and duty cycle values to get a maximum phase shift.

The reason for using $0.8 \cdot \pi$ rad as boundary was derived from Fig. 3. The BER curves for different phase shifts were

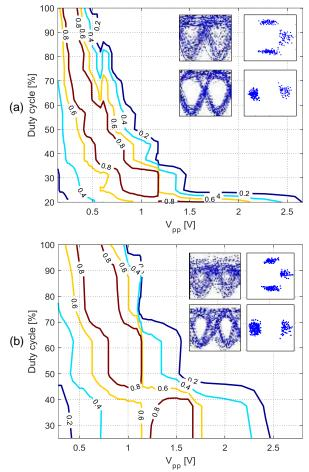


Fig. 2. Experimental phase shift obtained when changing the signal amplitude and duty cycle at (a) Rb = 1.25 Gb/s and (b) Rb = 2.5 Gb/s. The level lines indicate the phase shift as proportion to π radians, i.e. 1 represents π radians. The insets shows the I & Q and Eye diagrams for a phase shift of $\pi/2$ (top) and π (bottom) radians. The constellations show \pm phase shifts and for that reason the complex conjugate also appears.

evaluated for Rb of 1.25 Gb/s, 2.5 Gb/s, and 5 Gb/s. The beat signal had 50% d-c and corresponding peak-to-peak voltages of 0.5 V, 0.9 V and 1.6 V respectively. We took as a reference BER=10⁻⁴ and measured the required Rx power to achieve it. Then, the penalty was computed with respect to the lowest Rx power. Fig. 3 summarizes the penalty for the three Rb. As observed, to keep the penalty <1 dB, the phase shift should be between $0.8 \cdot \pi$ to $1.2 \cdot \pi$.

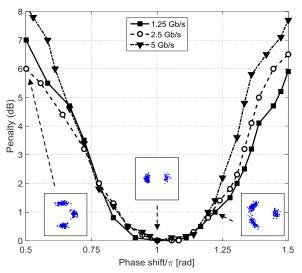


Fig. 3. Sensitivity penalty at BER of 10^{-4} against phase shift from π rad. The x-axes has been normalized to π radians, i.e. 1 represents π radians. The insets show the I & Q diagrams of $\pi/2$ rad, π rad and $11\pi/9$ rad. The constellations show \pm phase shifts and for that reason the complex conjugate also appears.

Fig. 4 shows the Rx sensitivity at BER = $4 \cdot 10^{-3}$ against the duty cycle for Rb = 1.25 Gb/s, 2.5 Gb/s, and 5 Gb/s. We observe that for Rb = 1.25 Gb/s the penalty is negligible (<1 dB) for all duty cycles. On the other hand, for Rb = 2.5 Gb/sand 5 Gb/s, the penalty increases to almost 2 dB and 1.5 dB respectively for duty cycles > 50%. The reason for this penalty is mainly the higher residual IM. Also, it should be noted that the transmitted signal BW was more confined at 100% duty cycle compared with 50%. For 5 Gb/s, we could not measure at 25% duty cycle because of limitation in the AWG resolution. Another remark from Fig. 4 is that the amplitude could be fixed (i.e. 0.9 Vpp, as indicated by red dotted diamonds) for a simpler and fully-digital reconfiguration of the d.c, according to the bitrate. This is especially of interest since normally the electrical amplifiers are not variable. Then, only the d-c has to be adapted in the Tx accordingly to maximize the performance when changing the Rb.

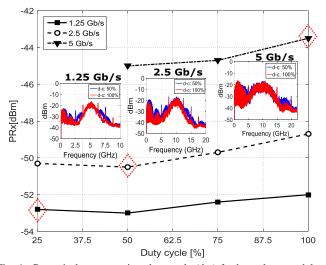


Fig. 4. Rx optical power against duty cycle (d-c) for beat phase modulated signals. The insets show the signal spectrum at 50 % and 100% d-c at relative intermediate frequency (IF) of 5 GHz for Rb of 1.25 Gb/s and at IF = 10 GHz for 2.5 Gb/s and 5 Gb/s The red dotted diamond indicate the performance when amplitude is left constant at different bit rates.

Then, we evaluate the sensitivity performance of the PON by measuring the BER of Tx_1 in btb and with 25 km of SMF, with the beat signal having a d-c of 50%. The results are plotted in Fig. 5. In optical btb the Rx sensitivities for a target BER= $4 \cdot 10^{-3}$ are approximately -53 dBm, -50.5 dBm and -45 dBm at Rb of 1.25 Gb/s, 2.5 Gb/s and 5 Gb/s respectively. Penalties below 0.5 dB are obtained when 25 km of SMF is added. The lower performance of the 5 Gb/s signal is mainly explained by the limited BW of the electrical amplifier.

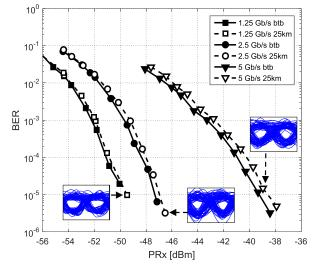


Fig. 5. BER against Rx optical power for 50% d-c beat phase modulated signals at Rb = 1.25 Gb/s, 2.5 Gb/s and 5 Gb/s. The insets show the eye diagrams for BER = 10^{-5} at the three bit rates evaluated.

We also evaluated the minimum spectral separation between users at 1.25 Gb/s and 2.5 Gb/s. Tx_2 was modulated identically to Tx_1 and λ_2 was tuned in temperature to get shiftsteps of 1.25 GHz. The Rx optical power was left constant at the value where BER $\approx 10^{-4}$. Then, the performance of Tx_1 was evaluated. In addition, the Tx power of the users was also varied to study its effect on the CS. The power difference between users was changed from -15 dB to 15 dB following the differential link-loss specified in ITU-T 989.2 Recommendation [11].

Fig. 6a and 6b show the BER against the CS for Tx_1 at Rb of 1.25 Gb/s and 2.5 Gb/s respectively. At Rb 2.5 Gb/s, when both users (Tx_1 and Tx_2) are emitting at the same optical power, $PTx_1 = PTx_2$, the minimum CS to keep the penalty ≤ 1 dB (quantified when passing from BER = 10^{-4} to BER = $7 \cdot 10^{-4}$) is of 4.375 GHz. However, when the optical power of the Tx_2 is 15 dB higher, the minimum CS increases to 6.25 GHz.

Fig. 6c depicts the required CS to keep penalty ≤ 1 dB, at 1.25 Gb/s and 2.5 Gb/s, with a differential link-loss from -15 dB to 15 dB. It is interesting to observe that if a channel is being randomly tuned in the PON, its power should be reduced to 15 dB less than the neighbor channel to limit the penalty incurred. In fact, the penalty would be <1 dB even when its spectrum is passing just over the other channel. In the limit of a differential link-loss of 15 dB, the 6.25 GHz spaced PON would still operate at Rb of 1.25 Gb/s and 2.5 Gb/s per user, as indicates the dotted lines in Fig 6c. In consequence, a Tx at Rb = 1.25 Gb/s or 2.5 Gb/s could work in a 6.25 GHz spaced PON with a differential link-loss of 15 dB.

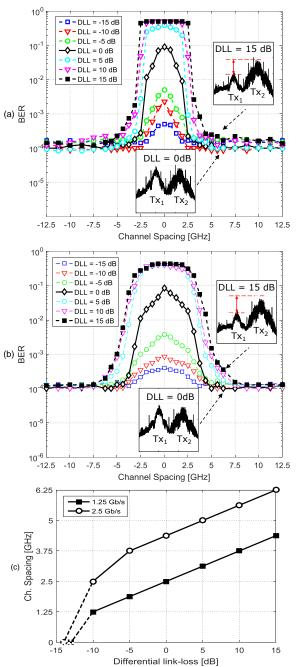


Fig. 6. BER vs CS for Tx1 at several differential link-losses (DLL) for (a) 1.25 Gb/s and (b) 2.5 Gb/s. The insets show the electrical spectrum of two users spaced 6.25 GHz with DLL of 0 dB and 15 dB; (c) CS vs DLL for 1 dB sensitivity penalty at BER = 10^{-4} . The dotted lines indicate penalties < 1dB.

Finally, we compare our results with the PtP WDM PON approach (CS of 100 GHz) defined for NGPON2 (1603 nm – 1625 nm) [11] in terms of aggregate capacity. If the entire band were used, up to 27 users at 10 Gb/s could be served with NGPON2 with an aggregate capacity of 270 Gb/s. With UDWDM-PON (CS of 6.25 GHz) the total number of users at 2.5 Gb/s that could potentially be served is 440 and the aggregated capacity reaches 1.1 Tb/s improving by a factor of 4 compared to PtP WDM option of NGPON2. However, the emitted power per channel must be reduced to -6dBm for safeguarding the eye safety limit of 21.3 dBm [1]. The link budget available would be 44.5 dB which would allow for the

splitting losses (27 dB for 1:512) and 87.5 km reach ($\alpha = 0.2$ dB/km) while keeping the performance above the FEC threshold. These results along with the low complexity of the transceivers potentially makes this technique an attractive option for flexible future optical access networks.

IV. CONCLUSION

A direct phase modulation of a DFB laser with a digital beat signal is proposed and experimentally demonstrated in a coherent UWDM-PON at 1.25 Gb/s, 2.5 Gb/s and 5 Gb/s in a 25 km SMF link, with Rx based on an intradyne detector. By digitally optimizing the d-c for each bitrate, the amplitude of the beat signal could be constant and an optical DPSK signal would be produced when directly modulating a DFB. The maximum tolerable phase shift to keep the performance penalty < 1dB for all the bit rates, was around $0.8 \cdot \pi$ to 1.2π radians. Rx sensitivities of -53 dBm, -50.5 dBm and -45 dBm were achieved at 1.25 Gb/s, 2.5 Gb/s, and 5 Gb/s respectively. Moreover, spectral separation as low as 6.25 GHz between adjacent channels operating at Rb of 2.5 GB/s is enough to keep the performance penalty ≤ 1 dB with a differential linkloss of 15 dB. Even though this results show the technical feasibility for an UDWDM implementation, further analysis related with the cost are encouraged for future work.

REFERENCES

- J. Prat, I. Cano, M. Presi, I. Tomkos, D. Klonidis, G. Vall-llosera, R. Brenot, R. Pous, G. Papastergiou, A. Rafel and E. Ciaramella., "Technologies for Cost-Effective udWDM-PONs," J. Lightw. Technol., vol. 34, no. 2, pp. 783-791, Jan. 15, 2016.
- [2] Y. Luo, H. Roberts, K. Grobe, M. Valvo, D. Nesset, K. Asaka, H. Rohde, J. Smith, J. Shan Wey and F. Effenberger., "Physical Layer Aspects of NG-PON2 Standards—Part 2: System Design and Technology Feasibility [Invited]," J. Opt. Commun. Netw., vol. 8, no. 1, pp. 43-52, Jan. 2016.
- [3] I. Cano, A. Lerín, V. Polo and J. Prat, "Direct Phase Modulation DFBs for Cost-Effective ONU Transmitter in udWDM PONs," IEEE Photon. Technol. Lett., vol. 26, no. 10, pp. 973-975, May 15, 2014.
- [4] J. C. Velásquez, I. N. Cano, V. Polo and J. Prat., "Direct Beat Phase Modulated DFB for flexible 1.25-5 Gb/s Coherent UDWDM-PONs," in Proc. OFC, Los Angeles, CA, USA, Mar 2017, pp. 1-3, paper ThA.32.
- [5] T. Mizuochi., "Next Generation FEC for Optical Communication," in Proc. OFC, San Diego, CA, USA, Feb 2008, pp. 1-33, paper OTuE5.
- [6] D. Mahgerefteh, Y. Matsui, X. Zheng, and K. McCallion, "Chirp Managed Laser and Applications," IEEE J. of Selected Topics in Quantum Electronics, vol. 16, no. 5, pp. 1126 – 1139, Sept/Oct., 2010.
- [7] R. S. Vodhanel, "5 Gbit/s Direct Optical DPSK Modulation of a 1530nm DFB Laser," IEEE Photon. Technol. Lett., vol 1, no. 8, pp. 218-220, August, 1989.
- [8] C. Xie, P. J. Winzer, G. Raybon, A. H. Gnauck, B Zhu, T. Geisler and B. Edvold., "Colorless Coherent Receiver Using 3x3 Coupler Hybrids and Single-Ended Detection," Opt. Exp., vol 20, no.2, 1164-1171, Jan. 16, 2012.
- [9] I. N. Cano, J. Prat, J. Tabares, J. C. Velásquez, S. Ghasemi, V. Polo, G. Y. Chu, M. Presi, E. Ciaramella, M. Rannello, F. Bottoni, M. Artiglia, G. Cossu, R. Pous, G. Azcárate, C. Vilà, H. Debrégeas, G. Vall-llosera, A. Rafel., "Field-Trial of Low-Cost Coherent UDWDM-PON with Real-Time Processing, λ-Monitoring and EPON Coexistence," in Proc. ECOC, Düsseldorf, Germany, Sep 2016, pp. 1-3, paper M.1.E.5.
- [10] D. Che, Q. Hu, F. Yuan, Q Yang, and W. Shieh., "Enabling Complex Modulation of Directly Modulated Signals Using Laser Frequency Chirp," IEEE Photon. Technol. Lett., vol 27, no. 22, pp. 2407-2410, Nov. 15, 2015.
- [11] 40-Gigabit-capable Passive Optical Networks (NG-PON2): Physical media dependent (PMD) layer specification, ITU-T G.989.2 Recommendation, Dec. 2014.