Mathematical modelling of neodymium, terbium and dysprosium solvent extraction from chloride media using methyl-tri(octyl/decyl)ammonium oleate ionic liquid as extractant



ana.maria.sastre@upc.edu

^aChemical Engineering Department, Universitat Politècnica de Catalunya, EPSEVG, Av. Víctor Balaguer 1, 08800 Vilanova i la Geltrú, Spain

^bChemical Engineering Department, Universitat Politècnica de Catalunya, ESTEIB, Av. Diagonal 647, 08028 Barcelona, Spain

*Corresponding author.

Abstract

This paper collects experimental data and mathematical modelling of Nd(III), Tb(III) and Dy(III) solvent extraction with an ionic liquid prepared from Aliquat 336 (Methyl-tri(octyl/decyl)ammonium chloride) and Oleic Acid (AliOle). Extraction experiments were carried out to evaluate the effect of chloride anion in aqueous phase, AliOle and REEs concentrations over the extraction extension. Mathematical models computed with Matlab software were derived from the mass balances and chemical equilibria involved in the extraction system of Neodymium(III), Terbium(III) and Dysprosium(III) individually. The optimized equilibria parameters proposed fit accurately the experimental data and allowed us to predict the extraction extension of each metal from an aqueous mixture.

Keywords: Neodymium; Terbium; Dysprosium; Ionic liquid; Extraction model

1.1 Introduction

The use of Rare Earth Elements (REEs) is continuously growing since they are essential for the development of a wide variety of new technologies such as the manufacture of hybrid cars, wind turbines, mobile phones and televisions, disc drives, and defence technologies (Xie et al., 2014). Although the term "rare" is inappropriate taking into account that they are relatively abundant in the Earth is crust, the critical status of REEs is related to their heterogeneous geological location, meaning that they can not be found all over the earth but just in specific areas, their low concentration in the ores, which make them hard to be mined, and the environmental issues related to their mining due to the high volume of concentrated acids needed to lixiviate them from the ores and the large amount of secondary waste generated after the process (European Comission, 2014).

The rare earth elements share many chemical and physical properties, however they are subdivided according to their atomic weight into light rare earths (LREEs), which include the elements between La and Sm, plus Sc, and heavy rare earths (HREEs), which include the elements between Eu and Y.

New techniques are being developed to obtain the REEs from the recycling of end-of-life products. This process is known as urban mining, which refers to the exploitation of anthropogenic stocks (Cossu and Williams, 2015).

Investigations into the recovery of REEs from aqueous solutions using ionic liquids have been carried out over time (Baba et al., 2011; Radhika et al., 2010; Sun et al., 2011; Zhu et al., 2012). Ionic liquids (ILs) are attracting the scientific community is interest lately as a result of growing safety and environmental concerns over the use of volatile solvents and due to their special features they have been part of numerous research studies. They have been applied as solvents in organic synthesis (Vekariya, 2017), lubricants and fuel additives (Hernández Battez et al., 2016; Li and Ren, 2017), catalysts and electro catalysts (Megías-Sayago et al., 2016; Zhang and Etzold, 2016), as electrolytes (Simonetti et al., 2017), heat storage (Mehrkesh and Karunanithi, 2016), solid support and chemical separation (Grünauer et al., 2016), nanoparticle formation (Zhang et al., 2016) and metal extraction (Aba et al., 2011).

The present manuscript describes a study on the solvent extraction of Neodymium, Terbium and Dysprosium, which are essential metals in green energy applications and in turn, some of the most critical REEs according to the

US Energy Department reviews (U.S Department of Energy, 2011). The metals were extracted from chloride media using AliOle, an ionic liquid prepared from Aliquat 336 and Oleic Acid, dissolved in kerosene. AliOle IL was shown to be promising for the extraction of REEs from aqueous solutions.

This paper develops a mathematical model of single Nd(III), Tb(III) and Dy(III) solvent extraction. Matlab R2016a software was used to solve the equilibria equations and mass balances involved to determine the equilibria constants. Several equilibria equations were tested to find out the most suitable model. The proposed extraction model has proven to fit perfectly single metal extraction data and to faithfully predict the simultaneous extraction of neodymium, terbium and dysprosium mixed in the aqueous phase. The validity of the approached equilibria constants was confirmed by comparing the plotted experimental and calculated data.

Similar extraction models can be applied in the future to predict the extraction extension of other REEs with AliOle and establish this information as a background for the metals transport in an SLM system. It could be also helpful to predict the potential separation factor between two rare earth elements at different experimental conditions.

2.2 Experimental procedure

2.1.2.1 Reagents

Neodymium(III), terbium(III) and dysprosium(III) chloride solutions were prepared dissolving 99.9% purity Nd_2O_3 , Tb_2O_3 and Dy_2O_3 (Sigma Aldrich; Ref. 228656, 590509 and 289264, respectively) by an acid attack with the minimal amount of HCl. NaCl was added when needed up to the required chloride concentration. The initial pH of the solutions was adjusted to 3.5 with NaOH.

As an organic phase, the synthetized IL AliOle, prepared by reacting equimolar amounts of Methyl-tri(octyl/decyl)ammonium Chloride (Aliquat 336)- and Oleic Acid following the procedure established in previous studies was used (Coll et al., 2014; Fortuny et al., 2012). Kerosene was used as a diluent.

2.2.2 Procedure

Metal extraction experiments were carried out in separatory funnels in which equal volumes of aqueous and organic phases (10 mL) were shaken with an MVH-40 SBS horizontal mechanical shaker (150 rpm) at room temperature (21 ± 2 °C) for 15 minutesmin. After separation of phases, the aqueous phase was collected and the pH was measured. Then Nd(III), Tb(III) and Dy(III) concentrations in the aqueous phase were determined by Microwave Plasma Atomic Emission Spectroscopy with an MP-AES 4100 spectrophotometer (Agilent Technologies).

The organic phase was kept for stripping experiments. Hydrochloric acid 1 mol·L⁼¹ was used to strip the REEs from the organic phase by three contacts.

Extraction experiments were performed using AliOle dissolved in kerosene from 0.005 to 0.1 mol·L⁼¹ as organic phase and aqueous solutions containing 1000 mg/L of Nd(III), Tb(III) and Dy(III).

The effect of the AliOle concentration, the chloride concentration on the aqueous phase and the competitive extraction of the metals were studied.

3.3 Mathematical modelling

The mathematical model proposed was developed taking into account the equilibria equations involved in the REEs extraction process with AliOle. Model equations of solvent extraction of Nd(III), Tb(III) and Dy(III) individually incorporate the equilibria and the mass balance equations. Different equilibria (speciation and extraction) were considered regarding the speciation of the metals in chloride medium in order to figure out the most suitable extraction model.

3.1.3.1 Equilibria equations

The extraction mechanism of Nd(III) was superficially investigated in a previous research (Obón et al., 2017). The neodymium extraction with AliOle was found to be in the form NdCl²⁺ when the chloride concentration in the solution was above 2 mol·L⁼¹, which resembles the chloride concentration usually found in the leachates from end-of-life products (Tunsu et al., 2014). That study was drawn from the premise that there was just a single metal species in the aqueous phase. However, in the current report, the metal speciation is taken into account as several chloride complexes can be formed according to the formula MeCl³⁺⁼ⁿ, where Me can be Nd(III), Tb(III) or Dy(III) and n = 1, 2 or 3 depending on the number of chlorides bonded with the metal ion. Therefore, the REE^a distribution in the aqueous phase can be described as follows:

$$Me^{3+} + Cl^{-} \stackrel{K_{1}}{\leftrightarrow} MeCl^{2+}$$

$$MeCl^{2+} + Cl^{-} \stackrel{K_{2}}{\leftrightarrow} MeCl_{2}^{+}$$
(R.2)

$MeCl_2^+ + Cl^- \stackrel{K_3}{\leftrightarrow} MeCl_3$

wwwhere Me can be Nd(III), Tb(III) or Dy(III) and K1, K2 and K3 represent the stepwise stability constants.

The equilibria expressions of the complex formation constants expressed as a function of the activities of the species (a_i) are listed below:

$$K_{1} = \frac{a_{MeCl^{2+}}}{a_{Me^{3+}} \cdot a_{Cl^{-}}} = \frac{[MeCl^{2+}]}{[Me^{3+}] \cdot [Cl^{-}]} \cdot \frac{\gamma_{MeCl^{2+}}}{\gamma_{Me^{3+}} \cdot \gamma_{Cl^{-}}}$$

$$K_{2} = \frac{a_{MeCl_{2}^{+}}}{a_{MeCl^{2+}} \cdot a_{Cl^{-}}} = \frac{[MeCl_{2}^{+}]}{[MeCl^{2+}] \cdot [Cl^{-}]} \cdot \frac{\gamma_{MeCl_{2}^{+}}}{\gamma_{MeCl^{2+}} \cdot \gamma_{Cl^{-}}}$$

$$K_{3} = \frac{a_{MeCl_{3}}}{a_{MeCl_{3}^{+}} \cdot a_{Cl^{-}}} = \frac{[MeCl_{3}]}{[MeCl_{2}^{+}] \cdot [Cl^{-}]} \cdot \frac{\gamma_{MeCl_{3}^{+}}}{\gamma_{MeCl_{3}^{+}} \cdot \gamma_{Cl^{-}}}$$
(3)

We here γ_i represents the activity coefficient of the species i and the stepwise formation constants can be converted easily into their cumulative form taking into account that they are described as the product of the simple ones: $\beta_1 = K_1$; $\beta_2 = K_1 \cdots K_2$; $\beta_3 = K_1 \cdots K_2 \cdots K_3$.

The ionic strength of the metals was calculated from the equation:

$$I_{\rm m} = 0.5 \sum z_{\rm i}^2 c_{\rm i}$$
 (4)

Wwhere c_i is the concentration and z_i is the charge of the species i.

The Davies equation was used to calculate the activity coefficients of the species in the aqueous phase when $I_m \neq 0$:

$$\log_{10} \gamma_{i} = -0.5102 \cdot z_{i} \cdot \left(\frac{\sqrt{I_{m}}}{\left(1 + \sqrt{I_{m}} \right)} - 0.3 \cdot I_{m} \right)$$
(5)

According to the speciation described, several extraction mechanisms of REEs from chloride medium were considered. A distinction was made between extraction of REEs by ionic exchange (Rout and Binnemans, 2015) and by solvation (Aba et al., 2011; Rout et al., 2013; Vander Hoogerstraete et al., 2013; Kubota et al., 2011), since both mechanisms have been depicted in the literature. The proposed equilibria equations assume that there can be just one Meorganic species in the organic phase, meaning that extraction of several metal species simultaneously does not occur. The model takes also into account the competitive extraction of HCl. As a result, the extraction reactions that could take place in this separation system of a single metal with the AliOle IL are listed below:

$3 R_4 N^+ A^- + Me^{3+} + 3 Cl^- \stackrel{K_a}{\leftrightarrow} 3 R_4 N^+ Cl^- + MeA_3 3 \overline{3 R_4 N^+ A^-} + Me^{3+} + 3 Cl^- \stackrel{K_a}{\leftrightarrow} 3 \overline{R_4 N^+ Cl^-} + \overline{MeA_3}$	(R.4)
$3 R_4 N^+ A^- + Me^{3+} + 3 Cl^- \stackrel{K_b}{\leftrightarrow} (R_4 N^+ Cl^-)_3 \cdot MeA_3 3 \overline{R_4 N^+ A^-} + Me^{3+} + 3 Cl^- \stackrel{K_b}{\leftrightarrow} \overline{(R_4 N^+ Cl^-)_3 \cdot MeA_3}$	(R.5)
$3 R_4 N^+ A^- + Me^{3+} + 3 Cl^- \overset{K_c}{\leftrightarrow} (R_4 N^+ Cl^-)_2 \cdot MeA_3 + R_4 N^+ Cl^- \qquad 3 \overline{R_4 N^+ A^-} + Me^{3+} + 3 Cl^- \overset{K_c}{\leftrightarrow} \overline{(R_4 N^+ Cl^-)_2 \cdot MeA_3} + \overline{R_4 N^+ Cl^-}$	(R.6)
$3 R_4 N^+ A^- + M e^{3+} + 3 C I^- \stackrel{K_d}{\leftrightarrow} R_4 N^+ C I^- \cdot M e A_3 + 2 R_4 N^+ C I^- 3 \overline{R_4 N^+ A^-} + M e^{3+} + 3 C I^- \stackrel{K_d}{\leftrightarrow} \overline{R_4 N^+ C I^- \cdot M e A_3} + 2 \overline{R_4 N^+ C I^-}$	(R.7)
$2 \operatorname{R}_{4} \operatorname{N}^{+} \operatorname{A}^{-} + \operatorname{MeCl}^{2+} + 2 \operatorname{Cl}^{-} \stackrel{K_{e}}{\leftrightarrow} 2 \operatorname{R}_{4} \operatorname{N}^{+} \operatorname{Cl}^{-} + \operatorname{MeCl}^{2}_{2} 2 \operatorname{R}_{4} \operatorname{N}^{+} \operatorname{A}^{-} + \operatorname{MeCl}^{2+} + 2 \operatorname{Cl}^{-} \stackrel{K_{e}}{\leftrightarrow} 2 \operatorname{R}_{4} \operatorname{N}^{+} \operatorname{Cl}^{-} + \operatorname{MeCl}^{2}_{2} $	(R.8)
$2 \overline{R_4 N^+ A^-} + MeCl^{2+} + 2 \overline{Cl^- \leftrightarrow} (R_4 N^+ Cl^-)_2 \cdot MeClA_2 2 \overline{R_4 N^+ A^-} + MeCl^{2+} + 2 \overline{Cl^- \leftrightarrow} (R_4 N^+ Cl^-)_2 \cdot MeClA_2$	(R.9)
$\frac{1}{2 R_4 N^+ A^- + MeCl^{2+} + 2 Cl^- \leftrightarrow R_4 N^+ Cl^- MeClA_2 + R_4 N^+ Cl^-} 2 \overline{R_4 N^+ A^-} + MeCl^{2+} + 2 Cl^- \leftrightarrow \overline{R_4 N^+ Cl^- MeClA_2} + \overline{R_4 N^+ Cl^-}$	(R.10)
$\overline{R_4N^+A^- + MeCl_2^+ + Cl^- \leftrightarrow R_4N^+Cl^- + MeCl_2A} \overline{R_4N^+A^- + MeCl_2^+ + Cl^- \leftrightarrow R_4N^+Cl^- + MeCl_2A}$	(R.11)

$\overline{R_4N^+A^- + MeCl_2^+ + Cl^- \leftrightarrow R_4N^+Cl^- \cdot MeCl_2A} \overline{R_4N^+A^- + MeCl_2^+ + Cl^- \leftrightarrow R_4N^+Cl^- \cdot MeCl_2A}$	(R.12)
$\overline{R_4N^+A^- + MeCl_3 \leftrightarrow R_4N^+A^- \cdot MeCl_3} \overline{R_4N^+A^- + MeCl_3 \leftrightarrow R_4N^+A^- \cdot MeCl_3}$	(R.13)
$\overline{R_4N^+A^- + HCl} \xrightarrow{K_{eHCl}} \overline{R_4N^+Cl^- + HA} \overline{R_4N^+A^- + HCl} \xrightarrow{K_{eHCl}} \overline{R_4N^+Cl^- + HA}$	(R.14)
With the corresponding equilibria equations written as follows:	
$K_{a} = \frac{a^{3}_{R_{4}\bar{N}^{+}Cl^{-}} \cdot a_{Me^{3}}}{a^{3}_{R_{4}\bar{N}^{+}A^{-}} \cdot a_{Me^{3+}} \cdot a^{3}_{Cl^{-}}} = \frac{\left[\begin{matrix} \bar{R}_{4}\bar{N}^{+}Cl^{-} \end{matrix}\right]^{3} \cdot \left[\begin{matrix} \bar{M}e\bar{A}_{3} \end{matrix}\right]}{\left[\begin{matrix} \bar{R}_{4}\bar{N}^{+}A^{-} \end{matrix}\right]^{3} \cdot \left[\begin{matrix} \bar{M}e\bar{A}_{3} \end{matrix}\right]} \cdot \frac{\gamma^{3}_{R_{4}\bar{N}^{+}Cl^{-}} \cdot \gamma_{Me^{3}}}{\gamma^{3}_{R_{4}\bar{N}^{+}A^{-}} \cdot \gamma_{Me^{3+}} \cdot \gamma^{3}_{Cl^{-}}} \\ K_{a} = \frac{a^{3}_{R_{4}\bar{N}^{+}Cl^{-}} \cdot a_{Me^{3}}}{a^{3}_{R_{4}\bar{N}^{+}A^{-}} \cdot a_{Me^{3+}} \cdot a^{3}_{Cl^{-}}} = \frac{\left[\begin{matrix} \bar{R}_{4}\bar{N}^{+}Cl^{-} \end{matrix}\right]^{3} \cdot \left[\begin{matrix} \bar{M}e\bar{A}_{3} \end{matrix}\right]}{\left[\begin{matrix} \bar{R}_{4}\bar{N}^{+}A^{-} \end{matrix}\right]^{3} \cdot \left[\begin{matrix} \bar{M}e\bar{A}_{3} \end{matrix}\right]} \cdot \frac{\gamma^{3}_{R_{4}\bar{N}^{+}A^{-}} \cdot \gamma_{Me^{3+}} \cdot \gamma^{3}_{Cl^{-}}}{\gamma^{3}_{R_{4}\bar{N}^{+}A^{-}} \cdot a_{Me^{3+}} \cdot a^{3}_{Cl^{-}}} \\ K_{a} = \frac{a^{3}_{R_{4}\bar{N}^{+}Cl^{-}} \cdot a_{Me^{3+}} \cdot a^{3}_{Cl^{-}}}{\left[\begin{matrix} \bar{R}_{4}\bar{N}^{+}A^{-} \end{matrix}\right]^{3} \cdot \left[\begin{matrix} \bar{M}e\bar{A}_{3} \end{matrix}\right]} \cdot \frac{\gamma^{3}_{R_{4}\bar{N}^{+}Cl^{-}} \cdot \gamma_{Me^{3}}}{\gamma^{3}_{R_{4}\bar{N}^{+}A^{-}} \cdot \gamma_{Me^{3+}} \cdot \gamma^{3}_{Cl^{-}}} \\ K_{a} = \frac{a^{3}_{R_{4}\bar{N}^{+}Cl^{-}} \cdot a_{Me^{3+}} \cdot a^{3}_{Cl^{-}}}{\left[\begin{matrix} \bar{R}_{4}\bar{N}^{+}A^{-} \end{matrix}\right]^{3} \cdot \left[\begin{matrix} \bar{M}e\bar{A}_{3} \end{matrix}\right]} \cdot \frac{\gamma^{3}_{R_{4}\bar{N}^{+}A^{-}} \cdot \gamma_{Me^{3}} \cdot \gamma^{3}_{Cl^{-}}}}{\gamma^{3}_{R_{4}\bar{N}^{+}A^{-}} \cdot \gamma_{Me^{3+}} \cdot \gamma^{3}_{Cl^{-}}}} \\ K_{a} = \frac{a^{3}_{R_{4}\bar{N}^{+}Cl^{-}} \cdot a_{Me^{3+}} \cdot a^{3}_{Cl^{-}}}}{\left[\begin{matrix} \bar{R}_{4}\bar{N}^{+}A^{-} \end{matrix}\right]^{3} \cdot \left[\begin{matrix} \bar{M}e\bar{A}_{3} \end{matrix}\right]} \cdot \frac{\gamma^{3}_{R_{4}\bar{N}^{+}A^{-}} \cdot \gamma_{Me^{3+}} \cdot \gamma^{3}_{Cl^{-}}}}{\gamma^{3}_{R_{4}\bar{N}^{+}A^{-}} \cdot \gamma_{Me^{3+}} \cdot \gamma^{3}_{Cl^{-}}}} \\ K_{a} = \frac{a^{3}_{R_{4}\bar{N}^{+}A^{-}} \cdot a_{Me^{3+}} \cdot a^{3}_{Cl^{-}}}}{\left[\begin{matrix} \bar{R}_{4}\bar{N}^{+}A^{-} \end{matrix}\right]^{3} \cdot \left[\begin{matrix} \bar{M}e\bar{A}_{3} \end{matrix}\right]} \cdot \frac{\gamma^{3}_{R_{4}\bar{N}^{+}A^{-}} \cdot \gamma^{3}_{Me^{3+}} \cdot \gamma^{3}_{A^{-}}}}{\gamma^{3}_{R_{4}\bar{N}^{+}A^{-}} \cdot \gamma^{3}_{Me^{3+}} \cdot \gamma^{3}_{A^{-}}}} \\ K_{a} = \frac{a^{3}_{R_{4}\bar{N}^{+}A^{-}} \cdot a_{Me^{3+}} \cdot a^{3}_{R_{4}\bar{N}^{+}}} \cdot \frac{\gamma^{3}_{R_{4}\bar{N}^{+}} \cdot \gamma^{3}_{A^{-}} \cdot \gamma^{3}_{A^{-}}}}{\gamma^{3}_{R_{4}\bar{N}^{+}} \cdot \gamma^{3}_{A^{-}}} \cdot \gamma^{3}_{A^{-}} \cdot \gamma$	(6)
$K_{b} = \frac{a_{(R_{4}N^{+}Cl^{-})_{3}\cdot MeA_{3}}}{a_{R_{4}N^{+}A^{-}} \cdot a_{Me^{3+}} \cdot a_{Cl^{-}}^{3}} = \frac{\left[(R_{4}N^{+}Cl^{-})_{3} \cdot MeA_{3} \right]}{\left[R_{4}N^{+}A^{-} \right]^{3} \cdot \left[Me^{3+} \right] \cdot \left[Cl^{-} \right]^{3}} \cdot \frac{\gamma_{(R_{4}N^{+}Cl^{-})_{3} \cdot MeA_{3}}}{\gamma_{R_{4}N^{+}A^{-}} \cdot \gamma_{Me^{3+}} \cdot \gamma_{3}^{3} cl^{-}} \right]}{K_{b} = \frac{a(R_{4}N^{+}Cl^{-})_{3} \cdot MeA_{3}}{R_{4}N^{+}A^{-}} - \frac{\left[(R_{4}N^{+}Cl^{-})_{3} \cdot MeA_{3} \right]}{\left[R_{4}N^{+}A^{-} \right]^{3} \cdot \left[Me^{3+} \right] \cdot \left[Cl^{-} \right]^{3}} \cdot \frac{\gamma_{(R_{4}N^{+}Cl^{-})_{3} \cdot MeA_{3}}}{\gamma_{R_{4}N^{+}A^{-}} \cdot \gamma_{Me^{3+}} \cdot \gamma_{3}^{3} cl^{-}} = \frac{\left[(R_{4}N^{+}Cl^{-})_{3} \cdot MeA_{3} \right]}{\left[R_{4}N^{+}A^{-} \right]^{3} \cdot \left[Me^{3+} \right] \cdot \left[Cl^{-} \right]^{3}} \cdot \frac{\gamma_{(R_{4}N^{+}Cl^{-})_{3} \cdot MeA_{3}}}{R_{4}N^{+}A^{-}} + \frac{R_{4}R_{4}R_{4}R_{4}}{R_{4}R_{4}R_{4}} - \frac{R_{4}R_{4}R_{4}}{R_{4}R_{4}R_{4}} - \frac{R_{4}R_{4}R_{4}}{R_{4}R_{4}R_{4}} - \frac{R_{4}R_{4}R_{4}}{R_{4}R_{4}R_{4}} - \frac{R_{4}R_{4}R_{4}}{R_{4}R_{4}R_{4}} - \frac{R_{4}R_{4}R_{4}}{R_{4}R_{4}R_{4}} - \frac{R_{4}R_{4}R_{4}}{R_{4}R_{4}R_{4}} - \frac{R_{4}R_{4}R_{4}}{R_{4}R_{4}} - \frac{R_{4}R_{4}}{R_{4}R_{4}} - \frac{R_{4}R_{4}}{R_{4}R_{4}} - \frac{R_{4}R_{4}}{R_{4}R_{4}} - \frac{R_{4}R_{4}}{R_{4}} - \frac{R_{4}R_$	(7)
$K_{c} = \frac{a_{(R_{4}N^{+}Cl^{-})_{2}\cdot MeA_{3}} \cdot a_{R_{4}N^{+}A^{-}} \cdot a_{Me^{3+}} \cdot a^{3}_{Cl^{-}}}{a_{R_{4}N^{+}A^{-}} \cdot a_{Me^{3+}} \cdot a^{3}_{Cl^{-}}} = \frac{\left[\left(R_{4}N^{+}Cl^{-}\right)_{2}\cdot MeA_{3}\right] \cdot \left[R_{4}N^{+}Cl^{-}\right]}{\left[R_{4}N^{+}A^{-}\right]^{3} \cdot \left[Me^{3+}\right] \cdot \left[Cl^{-}\right]^{3}} \cdot \frac{\gamma_{R_{4}N^{+}Cl^{-}}}{\gamma_{R_{4}N^{+}A^{-}} \cdot \gamma_{Me^{3+}} \cdot \gamma_{R_{4}N^{+}Cl^{-}}}\right] K_{c} = \frac{a_{\overline{(R_{4}N^{+}Cl^{-})_{2}\cdot MeA_{3}}} \cdot a_{\overline{R_{4}N^{+}Cl^{-}}}}{\left[\overline{R_{4}N^{+}A^{-}}\right]^{3} \cdot \left[Me^{3+}\right] \cdot \left[Cl^{-}\right]^{3}} \cdot \frac{\gamma_{R_{4}N^{+}Cl^{-}}}{\gamma_{R_{4}N^{+}A^{-}} \cdot \gamma_{Me^{3+}} \cdot \gamma_{Me^{3+}}^{3} \cdot \gamma_{Me^{3+}}^{3}} \cdot a_{\overline{R_{4}N^{+}A^{-}}} - \frac{a_{\overline{(R_{4}N^{+}Cl^{-})_{2}\cdot MeA_{3}}}{\left[\overline{R_{4}N^{+}A^{-}}\right]^{3} \cdot \left[Me^{3+}\right] \cdot \left[Cl^{-}\right]^{3}} \cdot \frac{\gamma_{R_{4}N^{+}A^{-}}}{\gamma_{Me^{3+}} \cdot \gamma_{Me^{3+}} \cdot \gamma_{Me^{3+}}^{3} \cdot \gamma_{Me^{3+}}^{3}} - \frac{a_{\overline{R_{4}N^{+}A^{-}}}}{\left[\overline{R_{4}N^{+}A^{-}}\right]^{3} \cdot \left[Me^{3+}\right] \cdot \left[Cl^{-}\right]^{3}} \cdot \frac{\gamma_{R_{4}N^{+}A^{-}}}{\gamma_{Me^{3+}} \cdot \gamma_{Me^{3+}} \cdot \gamma_{Me^{3+}}^{3} \cdot \gamma_{Me^{3+}}^{3}} - \frac{a_{\overline{R_{4}N^{+}A^{-}}}}{\left[\overline{R_{4}N^{+}A^{-}}\right]^{3} \cdot \left[Me^{3+}\right] \cdot \left[Cl^{-}\right]^{3}} \cdot \frac{\gamma_{R_{4}N^{+}A^{-}}}{\gamma_{Me^{3+}} \cdot \gamma_{Me^{3+}} \cdot \gamma_{Me^{3+}}^{3} \cdot \gamma_{Me^{3+}}^{3}} - \frac{a_{\overline{R_{4}N^{+}A^{-}}}}{\left[\overline{R_{4}N^{+}A^{-}}\right]^{3} \cdot \left[Me^{3+}\right] \cdot \left[Cl^{-}\right]^{3}} \cdot \frac{\gamma_{R_{4}N^{+}A^{-}}}{\gamma_{Me^{3+}} \cdot \gamma_{Me^{3+}} \cdot \gamma_{Me^{3+}}^{3} \cdot \gamma_{Me^{3+}}^{3}} - \frac{a_{\overline{R_{4}N^{+}A^{-}}}}{\left[\overline{R_{4}N^{+}A^{-}}\right]^{3} \cdot \left[Me^{3+}\right] \cdot \left[Cl^{-}\right]^{3}} \cdot \frac{\gamma_{R_{4}N^{+}A^{-}}}{\gamma_{Me^{3+}} \cdot \gamma_{Me^{3+}} \cdot \gamma_{Me^{3+}}^{3} \cdot \gamma_{Me^{3+}}^{3}} - \frac{a_{\overline{R_{4}N^{+}A^{-}}}}{\left[\overline{R_{4}N^{+}A^{-}\right]^{3} \cdot \left[Me^{3+}\right] \cdot \left[Cl^{-}\right]^{3}} \cdot \frac{\gamma_{R_{4}N^{+}A^{-}}}{\gamma_{R_{4}N^{+}A^{-}} \cdot \gamma_{Me^{3+}} \cdot \gamma_{Me^{3+}}^{3} \cdot \gamma_{Me^{3+}}^{3} - \frac{a_{\overline{R_{4}N^{+}A^{-}}}}{\left[\overline{R_{4}N^{+}A^{-}\right]^{3} \cdot \left[Me^{3+}\right] \cdot \left[Cl^{-}\right]^{3}} \cdot \frac{\gamma_{R_{4}N^{+}A^{-}}}{\gamma_{R_{4}N^{+}A^{-}} \cdot \gamma_{Me^{3+}} \cdot \gamma_{Me^{3+}}^{3} - \frac{\alpha_{R_{4}N^{+}A^{-}}}{\left[\overline{R_{4}N^{+}A^{-}\right]^{3} \cdot \left[R_{4}N^{+}A^{-}\right]^{3} \cdot \left[R_{4}N^{+}A^{-}\right] \cdot \frac{\alpha_{R_{4}N^{+}A^{-}}}{\gamma_{R_{4}N^{+}A^{-}} \cdot \gamma_{R_{4}N^{+}A^{-}} \cdot \gamma_{R_{4}N^{+}A^{-}} \cdot \gamma_{$	(8)
$K_{d} = \frac{a_{R_{4}N^{+}Cl^{-} \cdot MeA_{3}} \cdot a_{R_{4}N^{+}Cl^{-}}^{2}}{a_{R_{4}N^{+}A^{-}} \cdot a_{Me^{3+} \cdot a^{3}Cl^{-}}^{3}} = \frac{\left[R_{4}N^{+}Cl^{-} \cdot MeA_{3}\right] \cdot \left[R_{4}N^{+}Cl^{-}\right]^{2}}{\left[R_{4}N^{+}A^{-}\right]^{3} \cdot \left[Me^{3+}\right] \cdot \left[Cl^{-}\right]^{3}} \cdot \frac{\gamma_{(R_{4}N^{+}Cl^{-})_{2} \cdot MeA_{3}} \cdot \gamma_{R_{4}N^{+}A^{-}}^{2}}{\gamma_{Me^{3+} \cdot \gamma_{Cl^{-}}}^{3}} K_{d} = \frac{a_{R_{4}N^{+}Cl^{-} \cdot MeA_{3}} \cdot a_{R_{4}N^{+}Cl^{-}}}{\left[R_{4}N^{+}A^{-}\right]^{3} \cdot \left[Me^{3+}\right] \cdot \left[Cl^{-}\right]^{3}} \cdot \frac{\gamma_{(R_{4}N^{+}Cl^{-})_{2} \cdot MeA_{3}} \cdot \gamma_{R_{4}N^{+}A^{-}}^{2}}{\gamma_{Me^{3+} \cdot \gamma_{Cl^{-}}}^{3}} K_{d} = \frac{a_{R_{4}N^{+}Cl^{-} \cdot MeA_{3}} \cdot a_{R_{4}N^{+}Cl^{-}}}{\left[R_{4}N^{+}A^{-}\right]^{3} \cdot \left[Me^{3+}\right] \cdot \left[Cl^{-}\right]^{3}} \cdot \frac{\gamma_{(R_{4}N^{+}Cl^{-})_{2} \cdot MeA_{3}} \cdot \gamma_{R_{4}N^{+}A^{-}}^{2}}{\gamma_{Me^{3+} \cdot \gamma_{Cl^{-}}}^{3}} K_{d} = \frac{a_{R_{4}N^{+}Cl^{-} \cdot MeA_{3}} \cdot a_{R_{4}N^{+}Cl^{-}}}{\left[R_{4}N^{+}A^{-}\right]^{3} \cdot \left[Me^{3+}\right] \cdot \left[Cl^{-}\right]^{3}} \cdot \frac{\gamma_{(R_{4}N^{+}Cl^{-})_{2} \cdot MeA_{3}} \cdot \gamma_{R_{4}N^{+}Cl^{-}}}{\gamma_{R_{4}N^{+}A^{-}} \cdot \gamma_{Me^{3+} \cdot \gamma_{Cl^{-}}}^{3}} K_{d} = \frac{a_{R_{4}N^{+}Cl^{-} \cdot MeA_{3}} \cdot a_{R_{4}N^{+}Cl^{-}}}{\left[R_{4}N^{+}A^{-}\right]^{3} \cdot \left[Me^{3+}\right] \cdot \left[Cl^{-}\right]^{3}} \cdot \frac{\gamma_{(R_{4}N^{+}Cl^{-})_{2} \cdot MeA_{3}} \cdot \gamma_{R_{4}N^{+}Cl^{-}}}{\gamma_{R_{4}N^{+}A^{-}} \cdot \gamma_{Me^{3+} \cdot \gamma_{Cl^{-}}}^{3}} K_{d} = \frac{a_{R_{4}N^{+}Cl^{-} \cdot MeA_{3}} \cdot a_{R_{4}N^{+}Cl^{-}}}{\left[R_{4}N^{+}A^{-}\right]^{3} \cdot \left[Me^{3+}\right] \cdot \left[Cl^{-}\right]^{3}} \cdot \frac{\gamma_{R_{4}N^{+}Cl^{-}}}{\gamma_{R_{4}N^{+}A^{-}} \cdot \gamma_{Me^{3+} \cdot \gamma_{Cl^{-}}}^{3}} K_{d} = \frac{a_{R_{4}N^{+}Cl^{-} \cdot MeA_{3}} \cdot a_{R_{4}N^{+}Cl^{-}}}{\left[R_{4}N^{+}A^{-}\right]^{3} \cdot \left[Me^{3+}\right] \cdot \left[Cl^{-}\right]^{3}} \cdot \frac{\gamma_{R_{4}N^{+}Cl^{-}}}{\gamma_{R_{4}N^{+}A^{-}} \cdot \gamma_{R_{4}N^{+}A^{-}}} \cdot \frac{\gamma_{R_{4}N^{+}Cl^{-}}}{\gamma_{R_{4}N^{+}A^{-}} \cdot \gamma_{R_{4}N^{+}A^{-}}} \cdot \frac{\gamma_{R_{4}N^{+}Cl^{-}}}{\left[R_{4}N^{+}A^{-}\right]^{3} \cdot \left[Me^{3+}\right] \cdot \left[Cl^{-}\right]^{3}} \cdot \frac{\gamma_{R_{4}N^{+}Cl^{-}}}{\gamma_{R_{4}N^{+}A^{-}} \cdot \gamma_{R_{4}N^{+}A^{-}} \cdot \frac{\gamma_{R_{4}N^{+}Cl^{-}}}{\gamma_{R_{4}N^{+}A^{-}} \cdot \gamma_{R_{4}N^{+}A^{-}}} \cdot \frac{\gamma_{R_{4}N^{+}Cl^{-}}}{\left[R_{4}N^{+}A^{-}\right] \cdot \frac{\gamma_{R_{4}N^{+}Cl^{-}}}{\gamma_{R_{4}N^{+}} \cdot \gamma_{R_{4}N^{+}} \cdot \gamma_{R_{$	(9)
$K_{e} = \frac{a^{2}_{R_{4}\bar{N}^{+}Cl^{-}} \cdot a_{MeCl^{2}+} \cdot a^{2}_{Cl^{-}}}{a^{2}_{R_{4}\bar{N}^{+}A^{-}} \cdot a_{MeCl^{2}+} \cdot a^{2}_{Cl^{-}}} = \frac{\left[R_{4}\bar{N}^{+}Cl^{-}\right]^{2} \cdot \left[Me\bar{Cl}A_{2}\right]}{\left[R_{4}\bar{N}^{+}A^{-}\right]^{2} \cdot \left[Me\bar{Cl}^{2}\right] \cdot \left[Cl^{-}\right]^{2}} \cdot \frac{\gamma^{2}_{R_{4}\bar{N}^{+}Cl^{-}} \cdot \gamma_{Me\bar{Cl}A_{2}}}{\gamma^{2}_{R_{4}\bar{N}^{+}A^{-}} \cdot \gamma_{MeCl^{2}+} \cdot \gamma^{2}_{Cl^{-}}} K_{e} = \frac{a^{2}_{R_{4}\bar{N}^{+}Cl^{-}} \cdot a_{MeCl^{2}}}{a^{2}_{R_{4}\bar{N}^{+}A^{-}} \cdot a_{MeCl^{2}+} \cdot a^{2}_{Cl^{-}}} = \frac{\left[\overline{R_{4}N^{+}Cl^{-}}\right]^{2} \cdot \left[\overline{MeCl}A_{2}\right]}{\left[\overline{R_{4}N^{+}A^{-}}\right]^{2} \cdot \left[Me\bar{Cl}^{2}\right] \cdot \left[Cl^{-}\right]^{2}} \cdot \frac{\gamma^{2}_{R_{4}\bar{N}^{+}A^{-}} \cdot \gamma_{MeCl^{2}+} \cdot \gamma^{2}_{Cl^{-}}}{\gamma^{2}_{R_{4}\bar{N}^{+}A^{-}} \cdot a_{MeCl^{2}+} \cdot a^{2}_{Cl^{-}}} = \frac{\left[\overline{R_{4}N^{+}Cl^{-}}\right]^{2} \cdot \left[\overline{MeCl}A_{2}\right]}{\left[\overline{R_{4}N^{+}A^{-}} \cdot \gamma_{MeCl^{2}+} \cdot \gamma^{2}_{Cl^{-}}}\right] \cdot \left[\overline{R_{4}\bar{N}^{+}A^{-}}\right]^{2} \cdot \left[Me\bar{Cl}A_{2}\right]}$	(10)
$K_{f} = \frac{a_{(R_{4}N^{+}Cl^{-})_{2}\cdot MeClA_{2}}}{a^{2}_{R_{4}N^{+}A^{-}} \cdot a_{MeCl^{2+}} \cdot a^{2}_{Cl^{-}}} = \frac{\left[\left(R_{4}N^{+}Cl^{-} \right)_{2} \cdot MeClA_{2} \right]}{\left[R_{4}N^{+}A^{-} \right]^{2} \cdot \left[MeCl^{2+} \right] \cdot \left[Cl^{-} \right]^{2}} \cdot \frac{\gamma_{(R_{4}N^{+}Cl^{-})_{2}\cdot MeClA_{2}}}{\gamma^{2}_{R_{4}N^{+}A^{-}} \cdot \gamma_{MeCl^{2+}} \cdot \gamma^{2}_{Cl^{-}}} = \frac{\left[\left(R_{4}N^{+}Cl^{-} \right)_{2} \cdot MeClA_{2} \right]}{\left[R_{4}N^{+}A^{-} \right]^{2} \cdot \left[MeCl^{2+} \right] \cdot \left[Cl^{-} \right]^{2}} \cdot \frac{\gamma_{(R_{4}N^{+}Cl^{-})_{2}\cdot MeClA_{2}}}{\gamma^{2}_{R_{4}N^{+}A^{-}} \cdot \gamma_{MeCl^{2+}} \cdot \gamma^{2}_{Cl^{-}}} = \frac{\left[\left(R_{4}N^{+}Cl^{-} \right)_{2} \cdot MeClA_{2} \right]}{\left[R_{4}N^{+}A^{-} \right]^{2} \cdot \left[MeCl^{2+} \right] \cdot \left[Cl^{-} \right]^{2}} \cdot \frac{\gamma_{(R_{4}N^{+}Cl^{-})_{2}\cdot MeClA_{2}}}{\gamma^{2}_{R_{4}N^{+}A^{-}} \cdot \gamma_{MeCl^{2+}} \cdot \gamma^{2}_{Cl^{-}}} = \frac{\left[\left(R_{4}N^{+}Cl^{-} \right)_{2} \cdot MeClA_{2} \right]}{\left[R_{4}N^{+}A^{-} \right]^{2} \cdot \left[MeCl^{2+} \right] \cdot \left[Cl^{-} \right]^{2}} \cdot \frac{\gamma_{(R_{4}N^{+}Cl^{-})_{2}\cdot MeClA_{2}}}{\gamma^{2}_{R_{4}N^{+}A^{-}} \cdot \gamma_{MeCl^{2+}} \cdot \gamma^{2}_{Cl^{-}}} = \frac{\left[\left(R_{4}N^{+}Cl^{-} \right)_{2} \cdot MeClA_{2} \right]}{\left[R_{4}N^{+}A^{-} \right]^{2} \cdot \left[MeCl^{2+} \right] \cdot \left[Cl^{-} \right]^{2}} \cdot \frac{\gamma_{(R_{4}N^{+}Cl^{-})_{2}\cdot MeClA_{2}}}{\gamma^{2}_{R_{4}N^{+}A^{-}} \cdot \gamma_{MeCl^{2+}} \cdot \gamma^{2}_{Cl^{-}}} = \frac{\left[\left(R_{4}N^{+}Cl^{-} \right)_{2} \cdot MeClA_{2} \right]}{\left[R_{4}N^{+}A^{-} \right]^{2} \cdot \left[MeCl^{2+} \right] \cdot \left[Cl^{-} \right]^{2}} \cdot \frac{\gamma_{(R_{4}N^{+}Cl^{-})_{2} \cdot MeClA_{2}}}{\gamma^{2}_{R_{4}N^{+}A^{-}} \cdot \gamma_{MeCl^{2+}} \cdot \gamma^{2}_{Cl^{-}}} = \frac{\left[\left(R_{4}N^{+}Cl^{-} \right)_{2} \cdot MeClA_{2} \right]}{\left[R_{4}N^{+}A^{-} \right]^{2} \cdot \left[MeCl^{2+} \right] \cdot \left[R_{4}N^{+}A^{-} \right]^{2} \cdot \left[MeCl^{2+} \right] \cdot \left[R_{4}N^{+}A^{-} \right]^{2} \cdot $	(11)
$K_{g} = \frac{a_{R_{4}N^{+}CI^{-} \cdot MeClA_{2}} \cdot a_{R_{4}N^{+}CI^{-}}}{a^{2}_{R_{4}N^{+}A^{-}} \cdot a_{MeCl^{2^{+}} \cdot a^{2}_{CI^{-}}}} = \frac{\left[R_{4}N^{+}CI^{-} \cdot MeClA_{2}\right] \cdot \left[R_{4}N^{+}CI^{-}\right]}{\left[R_{4}N^{+}A^{-}\right]^{2} \cdot \left[MeCl^{2^{+}}\right] \cdot \left[CI^{-}\right]^{2}} \cdot \frac{\gamma_{R_{4}N^{+}CI^{-} \cdot MeClA_{2}} \cdot \gamma_{R_{4}N^{+}CI^{-}}}{\gamma_{R_{4}N^{+}A^{-}} \cdot \gamma_{MeCl^{2^{+}} \cdot \gamma_{CI^{-}}}} = \frac{\left[R_{4}N^{+}CI^{-} \cdot MeClA_{2}\right] \cdot \left[R_{4}N^{+}CI^{-}\right]}{\left[R_{4}N^{+}A^{-}\right]^{2} \cdot \left[MeCl^{2^{+}}\right] \cdot \left[CI^{-}\right]^{2}} \cdot \frac{\gamma_{R_{4}N^{+}CI^{-} \cdot MeClA_{2}} \cdot \gamma_{R_{4}N^{+}CI^{-}}}{\gamma_{R_{4}N^{+}A^{-}} \cdot \gamma_{MeCl^{2^{+}} \cdot \gamma_{CI^{-}}}} = \frac{\left[R_{4}N^{+}CI^{-} \cdot MeClA_{2}\right] \cdot \left[R_{4}N^{+}CI^{-}\right]}{\left[R_{4}N^{+}A^{-}\right]^{2} \cdot \left[MeCl^{2^{+}}\right] \cdot \left[CI^{-}\right]^{2}} \cdot \frac{\gamma_{R_{4}N^{+}CI^{-} \cdot MeClA_{2}} \cdot \gamma_{R_{4}N^{+}CI^{-}}}{\gamma_{R_{4}N^{+}A^{-}} \cdot \gamma_{MeCl^{2^{+}} \cdot \gamma_{CI^{-}}}} = \frac{\left[R_{4}N^{+}CI^{-} \cdot MeClA_{2}\right] \cdot \left[R_{4}N^{+}CI^{-}\right]}{\left[R_{4}N^{+}A^{-}\right]^{2} \cdot \left[MeCl^{2^{+}}\right] \cdot \left[CI^{-}\right]^{2}} \cdot \frac{\gamma_{R_{4}N^{+}CI^{-} \cdot MeClA_{2}} \cdot \gamma_{R_{4}N^{+}CI^{-}}}{\gamma_{R_{4}N^{+}A^{-}} \cdot \gamma_{MeCl^{2^{+}} \cdot \gamma_{CI^{-}}}} = \frac{\left[R_{4}N^{+}CI^{-} \cdot MeClA_{2}\right] \cdot \left[R_{4}N^{+}CI^{-}\right]}{\left[R_{4}N^{+}A^{-} \cdot \gamma_{MeCl^{2^{+}} \cdot \gamma_{CI^{-}}}} = \frac{\left[R_{4}N^{+}CI^{-} \cdot MeClA_{2}\right] \cdot \left[R_{4}N^{+}CI^{-}\right]}{\left[R_{4}N^{+}A^{-} \cdot \gamma_{MeCl^{2^{+}} \cdot \gamma_{CI^{-}}}} + \frac{\left[R_{4}N^{+}CI^{-} \cdot MeClA_{2}\right] \cdot \left[R_{4}N^{+}CI^{-}\right]}{\left[R_{4}N^{+}A^{-} \cdot \gamma_{MeCl^{2^{+}} \cdot \gamma_{CI^{-}}}}} = \frac{\left[R_{4}N^{+}CI^{-} \cdot MeClA_{2}\right] \cdot \left[R_{4}N^{+}CI^{-}\right]}{\left[R_{4}N^{+}A^{-} \cdot \gamma_{MeCl^{2^{+}} \cdot \gamma_{CI^{-}}}}} + \frac{\left[R_{4}N^{+}CI^{-} \cdot MeClA_{2}\right] \cdot \left[R_{4}N^{+}CI^{-} \cdot MeClA_{2}\right]}{\left[R_{4}N^{+}A^{-} \cdot \gamma_{MeCl^{2^{+}} \cdot \gamma_{CI^{-}}}}} + \frac{\left[R_{4}N^{+}CI^{-} \cdot MeClA_{2}\right] \cdot \left[R_{4}N^{+}CI^{-} \cdot MeClA_{2}\right]}{\left[R_{4}N^{+}A^{-} \cdot \gamma_{MeCl^{2^{+}} \cdot \gamma_{CI^{-}}}}} + \frac{\left[R_{4}N^{+}CI^{-} \cdot MeClA_{2}\right] \cdot \left[R_{4}N^{+}CI^{-} \cdot MeClA_{2}\right]}{\left[R_{4}N^{+}A^{-} \cdot NeClA_{2}\right]} + \frac{\left[R_{4}N^{+}CI^{-} \cdot MeClA_{2}\right]}{\left[R_{4}N^{+}A^{-} \cdot NeClA_{2}\right]} + \frac{\left[R_{4}N^{+}CI^{-} \cdot MeClA_{2}\right] \cdot \left[R_{4}N^{+}CI^{-} \cdot MeClA_{2}\right]}{\left[R_{4}N^{+}A^{-} \cdot Me$	(12)
$K_{h} = \frac{a_{R_{4}\bar{N}^{+}Cl^{-}} \cdot a_{MeCl_{2}A}}{a_{R_{4}\bar{N}^{+}A^{-}} \cdot a_{MeCl_{2}^{+}} \cdot a_{Cl^{-}}} = \frac{\left[\begin{matrix} \bar{R}_{4}\bar{N}^{+}Cl^{-} \\ \bar{R}_{4}\bar{N}^{+}A^{-} \end{matrix}\right] \cdot \left[\bar{M}eCl_{2}A \\ \bar{R}_{4}\bar{N}^{+}A^{-} \end{matrix}\right] \cdot \left[\bar{M}eCl_{2}^{+} \right] \cdot \left[\bar{C}l^{-}\right]} \cdot \frac{\bar{\gamma}_{R_{4}\bar{N}^{+}Cl^{-}} \cdot \bar{\gamma}_{MeCl_{2}^{+}} \cdot \gamma_{MeCl_{2}^{+}} \cdot a_{MeCl_{2}^{+}} \cdot a_{MeCl_{2}^{+}} \cdot a_{MeCl_{2}^{+}} a_{MeCl_{2}^{+}$	(13)
$K_{i} = \frac{a_{R_{4}N^{+}Cl^{-} \cdot MeCl_{2}A}}{a_{R_{4}N^{+}A^{-}} \cdot a_{MeCl_{2}} \cdot a_{Cl^{-}}} = \frac{\begin{bmatrix} R_{4}N^{+}Cl^{-} \cdot MeCl_{2}A \end{bmatrix}}{\begin{bmatrix} R_{4}N^{+}A^{-} \end{bmatrix} \cdot \begin{bmatrix} R_{4}N^{+}A^{-} \end{bmatrix} \cdot$	(14)

$K_{j} = \frac{a_{R_{4}N^{+}\bar{A^{-}}\cdot MeCl_{3}}}{a_{R_{4}\bar{N^{+}}A^{-}} \cdot a_{MeCl_{3}}} = \frac{\left[R_{4}N^{+}\bar{A^{-}}\cdot MeCl_{3}\right]}{\left[R_{4}\bar{N^{+}}A^{-}\right]\cdot\left[MeCl_{3}\right]} \cdot \frac{\gamma_{R_{4}N^{+}\bar{A^{-}}\cdot MeCl_{3}}}{\gamma_{R_{4}\bar{N^{+}}A^{-}} \cdot \gamma_{MeCl_{3}}}$		(15
$K_{eHCl} = \frac{a_{\overline{R_4N^+Cl^-}} \cdot a_{\overline{HA}}}{a_{\overline{R_4N^+A^-}} \cdot a_{HCl}} = \frac{\left[\overline{R_4N^+Cl^-}\right] \cdot \left[\overline{HA}\right]}{\left[\overline{R_4N^+A^-}\right] \cdot [HCl]} \cdot \frac{\gamma_{\overline{R_4N^+Cl^-}} \cdot \gamma_{\overline{HA}}}{\gamma_{\overline{R_4N^+A^-}} \cdot \gamma_{HCl}} \right]$	$\mathbf{f}_{\text{reHCl}} = \frac{\mathbf{a} \mathbf{\overline{R_4 N^+ Cl^-}} \cdot \mathbf{a} \mathbf{\overline{HA}}}{\mathbf{a} \mathbf{\overline{R_4 N^+ A^-}} \cdot \mathbf{a}_{\text{HCl}}} = \frac{\left[\mathbf{\overline{R_4 N^+ Cl^-}} \right] \cdot \left[\mathbf{\overline{HA}} \right]}{\left[\mathbf{\overline{R_4 N^+ A^-}} \right] \cdot \left[\mathbf{HCl} \right]} \cdot \frac{\mathbf{\gamma} \mathbf{\overline{R_4 N^+ Cl^-}} \cdot \mathbf{\gamma} \mathbf{\overline{HA}}}{\mathbf{\gamma} \mathbf{\overline{R_4 N^+ A^-}} \cdot \mathbf{\gamma}_{\text{HCl}}}$	(16)

The bar above the species denotes that they are in the organic phase.

In the equilibria equations, the activity coefficients (γ) of the organic and the aqueous neutral species are considered equal to 1.

<u>3.2.3.2</u> Mass balances

. .

The mass balances are based on the stoichiometry of the equilibria equations. Taking into account the equal volumes of the aqueous and the organic phases, the total concentration of the reagents involved in the reaction can be calculated as the sum of the species present in the system. Generalized mass balances for the equilibria of single extraction reactions (R.4-R.13) can be written as follows:

REEs mass balance	
$[Me]_{t} = [Me^{3+}] + [MeCl_{2}^{+}] + [MeCl_{3}] + [Me]_{org}$	(17)
Chloride mass balance	
$[\mathrm{Cl}^{-}]_{t} = [\mathrm{MeCl}^{2+}] + 2 \cdot [\mathrm{MeCl}_{3}] + 3 \cdot [\mathrm{MeCl}_{3}] + 3 \cdot [\mathrm{MeCl}_{3}] + 3 \cdot [\mathrm{Me}]_{\mathrm{org}} + \Delta [\mathrm{H}^{+}]$	(18)
AliOle mass balance	
$\begin{bmatrix} \bar{E} \\ \bar{E} \end{bmatrix}_{\rm free} + m \cdot \left[Me \right]_{\rm org} + \Delta \begin{bmatrix} H^+ \end{bmatrix}$	(19)

We here the subscript t means the total concentration of the specie, which in turn is the initial concentration, org represents the concentration of the species in the organic phase, $\mathbb{E}_{free} \begin{bmatrix} E \end{bmatrix}_{free}$ is the extractant concentration available after HCl and metal extraction, $\Delta[H^+]$ is equal to the concentration of HCl in the organic phase and m can be 1, 2 or 3 depending on the stoichiometry of the equilibria reaction considered.

3.3.3 Competitive extraction prediction

The models that better fitted the extraction extension of each REE individually as well as the optimized extraction and formation constants calculated in each case were used to forecast the behaviour of the multicomponent extraction process.

In this regard, the mass balances of chloride (Eq. [18]) and AliOle (Eq. [19]) needed to be modified to embrace all the metallic species involved in the extraction system. The modified mass balances can be defined as follows:

	Nd(III) mass balance	
[Nd	$I_{l_{t}} = [Nd^{3+}] + [NdCl_{2}^{2+}] + [NdCl_{3}] + [Nd]_{org}$	(20)
	Tb(III) mass balance	
[Tb	$]_{t} = [Tb^{3+}] + [TbCl_{2}^{+}] + [TbCl_{3}] + [TbCl_{3}] + [Tb]_{org}$	(21)
	Dy(III) mass balance	
[Dy]	$]_{t} = [Dy^{3+}] + [DyCl_{2}^{2+}] + [DyCl_{2}^{+}] + [DyCl_{3}] + [Dy]_{org}$	(22)
	Chloride mass balance	

$$\left[\text{Cl}^{-}\right]_{t} = \left[\text{NdCl}^{2+}\right] + 2 \cdot \left[\text{NdCl}_{2}^{+}\right] + 3 \cdot \left[\text{NdCl}_{3}\right] + 3 \cdot \left[\text{NdCl}_{3}\right] + 3 \cdot \left[\text{TbCl}^{2+}\right] + 2 \cdot \left[\text{TbCl}_{2}^{+}\right] + 3 \cdot \left[\text{TbCl}_{3}\right] + 3 \cdot \left[\text{TbCl}_{2}^{+}\right] + 3 \cdot \left[\text{DyCl}_{2}^{+}\right] + 3 \cdot \left[\text{DyCl}_{3}\right] + 3 \cdot \left[\text{$$

AliOle mass balance

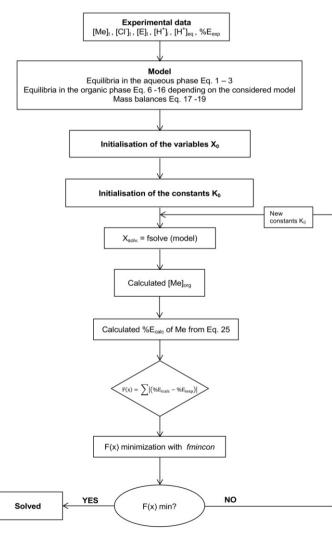
$$\begin{bmatrix} \overline{E} \\ \overline{E} \end{bmatrix}_{t} = \begin{bmatrix} \overline{E} \\ \overline{E} \end{bmatrix}_{free} + m \cdot [Nd]_{org} + n \cdot [Tb]_{org} + p \cdot [Dy]_{org} + \Delta [H^+]$$

Wwwhere n and p can be 1, 2 or 3 depending on the stoichiometry of the equilibria reaction considered.

For the competitive extraction prediction Eq. (23) is used instead of Eq. (18) and Eq. (24) is used instead of Eq. (19).

4.4 Model resolution

The calculations of the modelling of REEs extraction were performed using the mathematical software Matlab R2016a. The formation (Eqs. [1]-[3]) and extraction constants (Eqs. [6]-[16]) were used as the optimization parameters in order to find the values that make experimental and calculated data match with the minimum error. The resolution method applied is shown in Figure 1.



(24)

Fig. 1 Flow chart of the generic resolution of REEs solvent extraction from chloride media.

alt-text: Fig. 1

According to the flowchart in Figure 1, the resolution of the system starts with a matrix of the experimental data. In the present study, three different matrices have been used to compile the experimental data of Nd(III), Tb(III) and Dy(III) separately (90 experimental points). The experimental matrices contain, in columns, the initial concentrations of the metals and the chloride anion in the aqueous phase, the initial concentration of AliOle, the concentration of protons in the aqueous phase before and after the extraction and the extraction percentages obtained experimentally. Next, the equilibria equations in the aqueous and the organic phase as well as the mass balances involved were introduced. Nine extraction models have been tested, one for each of the equilibria equations described in Eqs. [6 - - - (15)]. The initial concentrations guesses for all the metal species in the system (X₀) were entered. The nonlinear system of equations was solved with the Matlab function *fsolve*. Once calculated the concentration of the metals in the organic phase from the equations system, the expression used to obtain the calculated percentage of metal extraction is given as:

$$\%E_{calc} = \frac{[Me]_{org}}{[Me]_t} \cdot 100$$
(25)

The calculated extraction percentage is a key parameter of the model resolution since the optimization of the stability and equilibria constants depends on the sum of the square of the differences between the calculated and the experimental percentages of extraction.

Finally, the function F(x), defined as:

$$F(x) = \sum \left| \left(\% E_{icalc} - \% E_{iexp} \right) \right|$$
(26)

was minimized using the Matlab function *finincon*, which finds the minimum constrained of a nonlinear multivariable function. Formation constants based on the literature (Table 1) and guessed equilibria constants were used to initialize the program (K_0) .

Table 1 Stability constants in the literature.

alt-text: Table 1

	Nd(III	[)			Tb(III)		Dy(III)			
	K ₁	K_2	K ₃	K ₁	K ₂	K ₃	K ₁	K ₂	K ₃	
a	2.09	0.50	-	1.86	0.45	-	1.86	0.45	-=	
b	1.00	=	-=	-=	-	-=	-	+=	-=	
с	8.32.10-3	Ŧ	-=	=	=		=	=		
d	1.8	1.1		=	-		-	-	-	

a. Medusa Software, KHT Royal Institute of Technology (Puigdomenech, 2013).

b. (Hogfeldt, 1982).

c. (Lee et al., 2005).

d. (Sastri, 2003).

The optimization led to the determination of the stability and equilibria constants, whose values allow the experimental extraction extension of the metals to be reproduced with the minimum error.

5.5 Results and discussion

The simulation models created were applied to the extraction of Nd(III), Tb(III) and Dy(III) individually. The stability factors from the literature (Table 1) were taken into account although there was not much information because of the recent surge in REEs interest. The reported formation constants were tested out for initialization of the models (K_0) but unfortunately, they were not able to reproduce the experimental extraction values of the metals for any of the proposed models. In this regard, it became necessary to find new constants beyond the literature, from scratch, in order to adjust the models to the experimental data of REEs solvent extraction.

The error, calculated as the sum of the absolute value of the differences between the calculated and the experimental extraction percentages of the metals for each point studied (Eq. [26]), as well as comparative plots between the experimental and the modelled results were used to discern which model, within the nine proposed, is the most appropriate for the reproduction of REEs experimental extraction data. Optimized stability and equilibria constants were determined in each case. Table 2 shows the optimized stability and the error value calculated for each model tested.

Table 2 Optimization parameters.

alt-text: Table 2

	Nd(III)					Tb(III)				Dy(III)			
	K _{eq}	K ₁	K ₂	K ₃	K _{eq}	K ₁	K ₂	K ₃	K _{eq}	K ₁	K ₂	K ₃	
Eq. <u>(</u> 6-)(a)	7.88	0.09	0.94	0.13	7.62	1.20.10-3	0.24	0.69	6.79	0.16	0.33	0.06	8140.10
Eq. (7)-(b)	50,223	0.75	1.17	0.72	63,541	_5.10 - _ 3	0.43	0.27	50,965	1.94	1.92	1.90	5492
Eq. <u>(8)</u> -(c)	7837.70	0.44	1.00.10-5	0.07	13,580	3.00.10-3	0.84	0.105	7737.9	4.363	0.732	0.13	4746.70
Eq. <u>(</u> 9)-(d)	82.39	0.57	0.44	0.49	1850.90	0.67	1.84	1.05	2321.60	1.67	0.36	61.15	7345.80
Eq. <u>(10)</u> -(e)	3.54	3.25	124.12	0.32	1.34	0.05	0.03	0.81	3.21	20.48	2.44	2.68	2347
Eq. <u>(11)</u> (f)	4223.02	37.14	0.15	9.50.10-4	5573.10	252.97	0.03	0.30	7259.50	98.39	0.02	1.00	599.25
Eq. <u>(12)</u> (g)	5559.30	87.22	0.10	7.65.10-4	6515.50	84.04	0.08	4.72.10-6	5021.90	100.59	3.30.10-3	1.76	652.95
Eq. <u>(13)</u> -(h)	0.08	71.25	1.51	0.02	41.99	306.84	6.71	0.87	3.92	75.04	0.01	1.10.10 4	3239
Eq. <u>(14)</u> -(i)	53.67	39.66	149.98	0.12	56.58	253.39	25.73	0.16	84.11	99.17	18.89	0.42	1428
Eq(<mark>15)-</mark> (j)	435.17	34.27	155.78	0.12	356.59	249.44	18.15	0.16	198.31	110.08	0.18	42.50	1427.60

The results show that the best-fitted model to the experimental data for Nd(III) Tb(III) and Dy(III) is the one corresponding to the reaction 9 which means that the metals are extracted by solvation and the stoichiometry metal – IL is 1:2:

(R.9)

$2 R_4 N^+ A^- + MeCl^{2+} + 2 Cl^- \stackrel{K_f}{\leftrightarrow} (R_4 N^+ Cl^-)_2 \cdot MeClA_2 2 R_4 N^+ A^- + MeCl^{2+} + 2 Cl^- \stackrel{K_f}{\leftrightarrow} \overline{(R_4 N^+ Cl^-)_2 \cdot MeClA_2} + 2 Cl^- \stackrel{K_f}{\leftrightarrow} \overline{(R_4 N^+ Cl^-)_2 \cdot MeClA_2} = 0$

This finding is in agreement with the results obtained in previous studies regarding the extraction of Nd(III) in chloride media using AliOle (Obón et al., 2017). The comparative plots of Nd(III), Tb(III) and Dy(III) extraction from chloride media 2 and 4 mol·L^{= 1} concentrated with AliOle show that it is possible to accurately recreate the experimental extraction extension of the metals. Figure, 2 shows a comparison between the simulation results of the model obtained by using the optimized parameters calculated with Matlab software and the experimental extraction percentages.

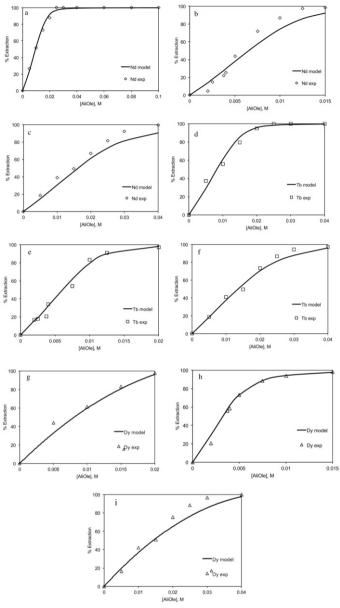


Fig. 2 Comparative graphs between simulated extraction results and experimental extraction extension. a) aqueous phase: 0.007 mol·L⁼¹ Nd(III), 4 mol·L⁼¹ chloride; b) aqueous phase: 0.004 mol·L⁼¹ Nd(III), 4 mol·L⁼¹ chloride; c) aqueous phase: 0.007 mol·L⁼¹ Nd(III), 2 mol·L⁼¹ chloride; d) aqueous phase: 0.007 mol·L⁼¹ Tb(III), 4 mol·L⁼¹ chloride; e) aqueous phase: 0.004 mol·L⁼¹ Td(III), 4 mol·L⁼¹ chloride; f) aqueous phase: 0.007 mol·L⁼¹ Tb(III), 2 mol·L⁼¹ chloride; g) aqueous phase: 0.006 mol·L⁼¹ Dy(III), 4 mol·L⁼¹ chloride; h) aqueous phase: 0.001 mol·L⁼¹ Dy(III), 4 mol·L⁼¹ chloride; i) aqueous phase: 0.006 mol·L⁼¹ Dy(III), 2 mol·L⁼¹ chloride; h) aqueous phase: 0.001 mol·L⁼¹ Dy(III), 4 mol·L⁼¹ chloride; i) aqueous phase: 0.006 mol·L⁼¹ Dy(III), 2 mol·L⁼¹ chloride; h) aqueous phase: 0.001 mol·L⁼¹ Dy(III), 4 mol·L⁼¹

alt-text: Fig. 2

As can be seen, the selected model is able to reproduce the experimental extraction yield of Nd(III), Tb(III) and Dy(III) using the optimized equilibrium parameters listed in table Table 2. The effect of the AliOle, the chloride

anion and the REEs concentrations over the extraction process are taken as a reference and as can be observed, the model fits the experimental data with the minimum error.

The optimized stability and equilibrium constants calculated on this model were tested on an extraction system of neodymium, terbium and dysprosium contained as a mixture in the aqueous phase in order to determine if the model established for single extraction of the metals was also useful to reproduce their competitive extraction. The effect of the AliOle and chloride concentrations in aqueous phase over the simultaneous extraction of Nd(III), Tb(III) and Dy(III) was studied. Figure 3 shows the comparative graphs between the simulation results of the model and the extraction percentages obtained experimentally.

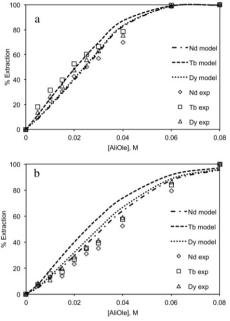


Fig. 3 Comparative graphs between simulated extraction results and experimental extraction extension. a) aqueous phase: 1000 mg·L⁼¹ of Nd(III), Tb(III) and Dy(III), 4 mol·L⁼¹ chloride; b) aqueous phase: 1000 mg·L⁼¹ of Nd(III), Tb(III) and Dy(III), 2 mol·I = 1 chloride; b) aqueous phase: 1000 mg·L⁼¹ of Nd(III), Tb(III) and Dy(III), 2 mol·I = 1 chloride; b) aqueous phase: 1000 mg·L⁼¹ of Nd(III), Tb(III) and Dy(III), 4 mol·L⁼¹ chloride; b) aqueous phase: 1000 mg·L⁼¹ of Nd(III), 2 mol·I = 1 chloride; b) aqueous phase: 1000 mg·L⁼¹ of Nd(III), Tb(III) and Dy(III), 4 mol·L⁼¹ chloride; b) aqueous phase: 1000 mg·L⁼¹ of Nd(III), 7 mol·I = 1 c

alt-text: Fig. 3

As shown, the equilibrium parameters calculated for the extraction of each metal separately allowed us to recreate feasibly the simultaneous extraction of Nd(III), Tb(III) and Dy(III) in the aqueous phase.

The proposed model, which involves solvating extraction of the metals by 1:2 stoichiometry, has proven to be a very handy tool to predict the extraction extension of REEs with AliOle in chloride media. This could also be very useful either to set the parameters on a new experimental study about any other REEs solvent extraction with AliOle, or to model their transport through SLM. It also could be successfully exploited for extraction prediction of REEs from end of life products (urban mining), requiring only minor adjustments of the equilibria equations and mass balances.

6.6 Conclusions

This paper reports on the extraction of neodymium, terbium and dysprosium from chloride media with AliOle IL (Methyl-tri(octyl/decyl)ammonium oleate) prepared at the laboratory. The effect of the AliOle, the chloride anion and the REEs concentrations over the extraction yield was studied. Several mathematical models were computed with Matlab software. The models were derived from the chemical equilibria and the mass balances involved in the extraction system of single Nd(III), Tb(III) and Dy(III). The stability and equilibrium parameters of all the proposed models were determined using the finincon function. The model that better fitted the experimental data was found to be in agreement with preliminary studies. The calculated formation constants of the aqueous Nd-Cl, Tb-Cl and Dy-Cl complexes formed in the aqueous phase were: $K_{1 Nd} = 37.14$; $K_{2 Nd} = 0.15$; $K_{3 Nd} = 9.50 \cdot 10^{\frac{10}{10}}4$; $K_{1 Tb} = 252.97$; $K_{2 Tb} = 10.03$; $K_{3 Tb} = 0.30$; $K_{1 Dy} = 98.39$; $K_{2 Dy} = 0.02$; $K_{3 Dy} = 1.00$. The equilibrium constants were calculated as: $K_{eq Nd} = 4223.02$; $K_{eq Tb} = 5573.10$; $K_{eq Dy} = 7259.50$. The reliability of the method was proven by comparative graphs between the simulated model and the experimental extraction extension.

This work provides the basis for the study of the recovery of REEs from chloride media using AliOle as extractant and appears to be very promising for the recycling of these metals from urban mining by solvent extraction and by SLM.

Acknowledgements

This work was funded by the Ministry of Science and Innovation of Spain (Project No. CTM 2014-52770-R). E.O. acknowledges The Ministry of Science and Innovation the fellowship received (BES-2012-057589).

References

Aba Y.B., Ubota F.K., Amiya N.K. and Oto M.G., Recent Acdvances in Eextraction and Separation of Rrare-Eearth Ametals Using Honic Hiquids, J. Chem. Eng. Jpn 44, 2011, 679-685.

Baba Y., Kubota F., Kamiya N. and Goto M., Recent advances in extraction and separation of rare-earth metals using ionic liquids, J. Chem. Eng. 44, 2011, 679-685.

Coll M.T., Fortuny A. and Sastre A.M., Boron reduction by supported liquid membranes using ALiCY and ALiDEC ionic liquids as carriers, *Chem. Eng. Res. Des.* 92, 2014, 758-763, https://doi.org/10.1016/j.cherd.2013.11.010.

Cossu R. and Williams I.D., Urban mining: Sconcepts, terminology, challenges, Waste Manag. 45, 2015, 1-3, https://doi.org/10.1016/j.wasman.2015.09.040.

European Comission, ERECON: Strengthening the European Rare Earths Supply-chain, Challenges and ppolicy options, 2014.

- Fortuny A., Coll M.T. and Sastre A.M., Use of methyltrioctyl/decylammonium bis 2,4,4-(trimethylpentyl)phosphinate ionic liquid (ALiCY IL) on the boron extraction in chloride media, *Sep. Purif. Technol.* **97**, 2012, 137-141, https://doi.org/10.1016/j.seppur.2012.02.037.
- Grünauer J., Filiz V., Shishatskiy S., Abetz C. and Abetz V., Scalable application of thin film coating techniques for supported liquid membranes for gas separation made from ionic liquids, J. Membr. Sci. 518, 2016, 178-191, https://doi.org/10.1016/j.memsci.2016.07.005.
- Hernández Battez A., Fernandes C.M.C.G., Martins R.C., Bartolomé M., González R. and Seabra J.H.O., Two phosphonium cation-based ionic liquids used as lubricant additive Ppart I: Ffilm thickness and friction characteristics, *Tribol. Int.* 107, 2016, 233-239, https://doi.org/10.1016/j.triboint.2016.10.048.

Hogfeldt E., Stability Constants of Metal-Hon Complexes, Part A: Inorganic Ligands (IUPAC Chemical Data Series), 2nd ed., 1982, Pergamon Press.

Kubota F., Shimobori Y. and Baba Y., Application of ionic liquids to extraction separation of rare earth metals with an effective diglycol amic acid extractant, J. Chem. Eng. Japan 44, 2011, 307-312.

- Lee M.-S., Lee J.-Y., Kim J.-S. and Lee G.-S., Solvent extraction of neodymium ions from hydrochloric acid solution using PC88A and saponified PC88A, *Sep. Purif. Technol.* 46, 2005, 72–78, https://doi.org/10.1016/j.seppur.2005.04.014.
- Li Z. and Ren T., Synergistic effects between alkylphosphate-ammonium ionic liquid and alkylphenylborate as lubricant additives in rapeseed oil, *Tribiol. Int.* **109**, 2017, 373–381, https://doi.org/10.1016/j.triboint.2016.11.032.
- Megías-Sayago C., Carrasco C.J., Ivanova S., Montilla F.J., Galindo A. and Odriozola J.A., Influence of the ionic liquid presence on the selective oxidation of glucose over molybdenum based catalysts, *Catal. Today* 278, 2016, 82–90, https://doi.org/10.1016/j.cattod.2016.06.040.

Mehrkesh A. and Karunanithi A.T., Optimal design of ionic liquids for thermal energy storage, Comput. Chem. Eng. 93, 2016, 402-412, https://doi.org/10.1016/j.compchemeng.2016.04.008.

Obón E., Fortuny A., Coll M.T. and Sastre A.M., Experimental and Modelling Studies of Neodymium Solvent Extraction With Methyl-tri(octyl/decyl)ammonium Oleate Ionic Liquid From Chloride Media, 2017, (Unpublisher results).

Puigdomenech I., Medusa Software, 2013.

Radhika S., Kumar B.N., Kantam M.L. and Reddy B.R., Liquid-liquid extraction and separation possibilities of heavy and light rare-earths from phosphoric acid solutions with acidic organophosphorus reagents, *Sep. Purif. Technol.* **75**, 2010, 295–302, https://doi.org/10.1016/j.seppur.2010.08.018.

- Rout A. and Binnemans K., Influence of the ionic liquid cation on the solvent extraction of trivalent rare-earth ions by mixtures of Cyanex 923 and ionic liquids, *Dalton Trans.* 44, 2015, 1379-1387, https://doi.org/10.1039/c4dt02766c.
- Rout A., Kotlarska J., Dehaen W. and Binnemans K., Liquid-liquid extraction of neodymium(III) by dialkylphosphate ionic liquids from acidic medium: the importance of the ionic liquid cation, *Phys. Chem. Chem. Phys.* 15, 2013, 16533–16541, https://doi.org/10.1039/c3cp52218k.

Sastri V.S., Modern <u>aA</u>spects of <u>FR</u>are <u>eE</u>arths and their <u>eC</u>omplexes, 2003, Elsevier.

- Simonetti E., Carewska M., Carli M. Di, Moreno M., De Francesco M. and Appetecchi G.B., Towards improvement of the electrochemical properties of ionic liquid-containing polyethylene oxide-based electrolytes, *Electrochim Acta*. *Electrochim*. *Acta* 2017, https://doi.org/10.1016/j.electacta.2017.03.080.
- Sun X., Bell J.R., Luo H. and Dai S., Extraction separation of rare-earth ions via competitive ligand complexations between aqueous and ionic-liquid phases, *Dalton Trans.* 40, 2011, 8019–8023, https://doi.org/10.1039/c1dt10873e.
- Tunsu C., Ekberg C. and Retegan T., Characterization and leaching of real fluorescent lamp waste for the recovery of rare earth metals and mercury, *Hydrometallurgy* **144-145**, 2014, 91-98, https://doi.org/10.1016/j.hydromet.2014.01.019.

U.S Department of Energy, Critical Materials Strategy, 2011.

- Vander Hoogerstraete T., Onghena B. and Binnemans K., Homogeneous liquid-liquid extraction of rare earths with the betaine-betainium bis(trifluoromethylsulfonyl)imide ionic liquid system, *Int. J. Mol. Sci.* 14, 2013, 21353-21377, https://doi.org/10.3390/ijms141121353.
- Vekariya R.L., A review of ionic liquids: Applications towards catalytic organic transformations, J. Mol. Liq. 227, 2017, 44-60, https://doi.org/10.1016/j.molliq.2016.11.123.

Xie F., Zhang T.A., Dreisinger D. and Doyle F., A critical review on solvent extraction of rare earths from aqueous solutions, Miner. Eng. 56, 2014, 10-28, https://doi.org/10.1016/j.mineng.2013.10.021.

Zhang G.-R. and Etzold B.J.M., Ionic liquids in electrocatalysis, J. Energy Chem. 25, 2016, 199-207, https://doi.org/10.1016/j.jechem.2016.01.007.

Zhang W., Kochovski Z., Schmidt B.V.K.J., Antonietti M. and Yuan J., Crosslinked 1,2,4-triazolium-type poly(ionic liquid) nanoparticles, Polymer (Guildf) 107, 2016, 509-516, https://doi.org/10.1016/j.polymer.2016.09.045.

Zhu L., Guo L., Zhang Z., Chen J. and Zhang S., The preparation of supported ionic liquids (SILs) and their application in rare metals separation, *SCIENCE CHINA Chem.* 55, 2012, 1479–1487, https://doi.org/10.1007/s11426-012-4632-8.

Highlights

- The mathematical model proposed is able to accurately reproduce the experimental data of Nd(III), Tb(III) and Dy(III) single extraction.
- Speciation of Nd(III), Tb(III) and Dy(III) in chloride media and competitive extraction of HCl are taken into account.
- The mathematical model proposed is able to predict the simultaneous extraction of Nd(III), Tb(III) and Dy(III).

Queries and Answers

Query:

"Table 1" has been changed to "Table 2". Please check if correct and amend as necessary.

Answer: It is correct

Query:

Your article is registered as a regular item and is being processed for inclusion in a regular issue of the journal. If this is NOT correct and your article belongs to a Special Issue/Collection please contact b.mahesh@elsevier.com immediately prior to returning your corrections.

Answer: Yes

Query:

Please confirm that given names and surnames have been identified correctly and are presented in the desired order, and please carefully verify the spelling of all authors' names.

Answer: Yes

Query:

The author names have been tagged as given names and surnames (surnames are highlighted in teal color). Please confirm if they have been identified correctly.

Answer: Yes

Query:

Highlights should only consist of 125 characters per bullet point, including spaces. The highlights provided are too long; please edit them to meet the requirement.

Answer: The highlights have been edited.

Query:

Please provide an update for reference "Obón et al., unpublished results".

Answer: Still not published